

Tender for

Revamping of existing RTU system at 15 Grid sub stations of BRPL including supply, installation, testing and commissioning, NEW DELHI (INDIA)

NIT NO. CMC/BR/19-20/SV/RS/SN/836

Tender Date: 25.01.2020

Due Date for Submission: 10.02.2020, 1530 HRS

BSES RAJDHANI POWER LTD (BRPL)

Corporate Identification Number: U74899DL2001PLC111527

Telephone Number: +91 11 3009 9999 Fax Number: +91 11 2641 9833 Website: **www.bsesdelhi.com**



SECTION – I: REQUEST FOR QUOTATION

1.00 **Event Information**

BRPL invites sealed tenders in 2 envelopes for following scope of work

Sl. No.	Description	Estimated Cost (Rs.)	Qty.	Delivery & Installation at
1	Revamping of existing RTU system at 15 grid sub stations of BRPL including supply, installation, testing and commissioning, NEW DELHI (INDIA)	4.21 Crores	As per BOQ (Bidder is requested to verify the same before bidding by visiting the site)	Delhi Sites

The bidder must qualify the requirements as specified in clause 2.0 stated below.

All envelopes shall be duly revamping of existing RTU system at 15 Grid sub stations of BRPL including supply, installation, testing and commissioning, new Delhi (India), BRPL (NIT NO. CMC/BR/19-20/SV/RS/SN/836 DUE ON 10.02.2020, 1530 HRS)

- 1.01 The schedule of specifications with detail terms & conditions can be obtained from address given below against submission of non-refundable demand draft of Rs.1180/drawn in favour of BSES Rajdhani Power Ltd, payable at Delhi. The tender documents & detail terms and conditions can also be downloaded from the website "www.bsesdelhi.com --> Tenders --> BSES Rajdhani Power Ltd --> Open Tenders". In case tender papers are downloaded from the above website, then the bidder has to enclose a demand draft covering the cost of bid documents.
- 1.02 Bids will be received upto 10-02-2020, 1530 HRS at the address given at 3.01 below. Part A of the Bid shall be opened on 10-02-2020, 1600 HRS.

Part B of the Bid will be opened in case of Techno-Commercially qualified Bidders and the date of opening of same shall be intimated in due course. It is the sole responsibility of the bidder to ensure that the bid documents reach this office on or before the last date.

- 1.02.1 BSES Rajdhani Power Ltd reserves the right to accept/reject any or all Tenders without assigning any reason thereof in the event of following
 - (i) **Earnest Money Deposit (EMD)** of value **Rs 8,42,000/-** is not deposited in shape of Demand Draft/Pay Order/Banker's Cheque / Bank Guarantee drawn in favour of BSES Rajdhani Power Ltd, payable at Delhi.
 - (ii) The offer does not contain prices indicating break-up towards all taxes & duties in prescribed format
 - (iii) Complete Technical details are not enclosed.
 - (iv) Tender is received after due date and time.
 - (v) Technical offer contains any prices
 - (vi) Prices are **not FIRM** and subject to Price Variation



2.0 **QUALIFICATION CRITERIA:**-

The prospective bidder must qualify all of the following requirements to participate in the bidding process who meet following requirements will be considered as successful bidder and management has a right to disqualify those bidders who do not meet these requirements.

Sr. Nos.	Criteria	Do sumo anto Do suino d
Technica	Criteria Il & Financial	Documents Required
1	The bidders must be Original Equipment Manufacturer (OEMSs) and should have supplied & executed 50 Nos. RTUs during last 3 years in India. The Bidder product (RTU) should have capacity of integrating 120 IEDs through IEC -61850 protocols.	Order copies /completion certificates to be submitted
2	The bidder should have completion certificates from at least 2 reputed companies for similar type of works The work against these issued certificates should be completed in last seven years from the date of technical bid opening. Note: In case the bidder has a previous association with BSES Rajdhani Power Ltd (BRPL) for similar products and services, the performance feedback for that bidder by BSES Rajdhani Power Ltd (BRPL) User Group shall only be considered irrespective of performance certificates	Copy of completion certificates to be submitted in this regard
3	Bidder should have the In-house testing facilities for acceptance test as per BSES Rajdhani Power Ltd (BRPL) specifications	Self-undertaking to be submitted in this regard. BSES Rajdhani Power Ltd (BRPL) reserves the right to inspect the said manufacturing facility as a proof of compliance to this parameter.
4	The bidder should have average annual turnover of minimum of Rs. 200 Crores in last three financial years.	Copy of audited Balance Sheet and P&L Account to be submitted in this



		regard.		
Other				
5	The bidder shall submit a "NO LITIGATION" statement as per attached format.	Self certification		
6	The bidder must possess valid latest ISO or equivalent certification	ISO or equivalent Certification copy		
7	An undertaking (self-certificate) that the bidder has not been blacklisted/debarred by any central/state government institution including electricity boards.	Self certification		
8	The bidder must have valid PAN No., GST registration in addition to other statuary compliances. The bidder must submit the copy of registrations and submit an undertaking that the bidder shall comply all the statutory compliances as per the applicable laws/rules etc. before the start of the work.	Copies certificates/Documents	of	

ALL OTHER TERMS AND CONDITIONS OF THE NIT, INCLUDING BALANCE QUALIFYING CONDITIONS , SHALL REMAIN THE SAME.

Notwithstanding anything stated above, BRPL reserves the right to assess bidder's capability to perform the contract, assess the capability and installed capacity of the Bidder for carrying out the supplies, should the circumstances warrant such assessment in the overall interest of the purchaser. In this regard the decision of the purchaser is final.

3.00 **BIDDING AND AWARD PROCESS**

Bidders are requested to submit their offer strictly in line with this tender document. **NO DEVIATION IS ACCEPTABLE**. BRPL shall response to the clarifications raised by various bidders and the will be distributed to all participating bidders through website.

3.01 **BID SUBMISSION**

The bidders are required to submit the bids in 2(two) parts to the following address

Head of Department Contracts & Material Deptt. BSES Rajdhani Power Ltd 1st Floor, C Block BSES Bhawan, Nehru Place New Delhi 110019

PART A: TECHNICAL **BID** comprising of following (1 original + 1 copy)

- EMD in prescribed format
- Non-refundable demand draft for Rs 1180/- in case the forms are downloaded



from website

- Documentary evidence in support of qualifying criteria
- Technical Details / Filled in GTP/Type test report etc
- Qualified Manpower available & Organization Chart
- Testing Facilities
- Copies of Orders, Execution /Performance Certificate & Other Documents to support the QC as per clause 2.0
- Original Tender documents duly stamped & signed on each page as token of acceptance
- Acceptance to Commercial Terms and Conditions viz Delivery schedule/period, Payment terms, PBG etc

PART B: FINANCIAL **BID** comprising of (1 original only)

 Price strictly in the Format enclosed indicating Break up of basic price, taxes & duties, transportation etc

3.02 TIME SCHEDULE

The bidders should complete the following within the dates specified as under:

S. No.	Steps	Date
1	Date of sale of bid documents	25-01-2020, 1500Hrs
2	Pre Bid Meeting (Brahamputra, First Floor, BSES Bhawan, new Delhi)	03.02.2020, 1100 Hrs
3	Last date of Queries, if any	07-02-2020, 1500Hrs.
4	Last date of receipt of bid documents	10-02-2020, 1530Hrs
5	Date & time of opening of tender – Part A	10-02-2020, 1600Hrs

This is a two part bid process. Bidders are to submit the bids in 2(two) parts

Both these parts should be furnished in separate sealed covers super scribing NIT no. DUE DATE OF SUBMISSION, with particulars as **PART-A TECHNICAL BID & COMMERCIAL TERMS & CONDITIONS** and **Part-B FINANCIAL BID** and these sealed envelopes should again be placed in another sealed cover which shall be submitted before the due date & time specified.

 $\underline{Part} - \underline{A}$: Technical Bid should not contain any cost information whatsoever and shall be submitted within the due date.

PART B: This envelope will be opened after techno-commercial evaluation and only of the qualified bidders.

REVERSE AUCTION: Purchaser reserves the right to use **REVERSE AUCTION** through SAP-SRM as an optional tool as an integral part of the entire tendering process. All techno-commercially qualified bidders shall participate in this event



Notwithstanding anything stated above, the Purchaser reserves the right to assess bidder's capability to perform the contract, should the circumstances warrant such assessment in the overall interest of the purchaser. In this regard the decision of the purchaser is final.

BIDS RECEIVED AFTER DUE DATE AND TIME MAY BE LIABLE TO REJECTION

4.00 **AWARD DECISION**

- 4.01 Purchaser intends to award the business on a lowest bid basis, so suppliers are encouraged to submit the bid competitively. The decision to place purchase order/LOI solely depends on purchaser on the cost competitiveness across multiple lots, quality, delivery and bidder's capacity, in addition to other factors that Purchaser may deem relevant.
- 4.02 In the event of your bid being selected by purchaser (and / or its affiliates) and you subsequent DEFAULT on your bid; you will be required to pay purchaser (and / or its affiliates) an amount equal to the difference in your bid and the next lowest bid on the quantity declared in NIT/RFQ.
- 4.03 In case any supplier is found unsatisfactory during the delivery process, the award will be cancelled and BRPL reserves the right to award other suppliers who are found fit.
- 4.04 Qty Variation: The purchaser reserves the rights to vary the quantity by (+/-) 30% of the tender quantity.

5.00 **MARKET INTEGRITY**

We have a fair and competitive marketplace. The rules for bidders are outlined in the Terms & Conditions. Bidders must agree to these rules prior to participating. In addition to other remedies available, we reserves the right to exclude a bidder from participating in future markets due to the bidder's violation of any of the rules or obligations contained in the Terms & Condition. A bidder who violates the marketplace rules or engages in behavior that disrupts the fair execution of the marketplace restricts a bidder to length of time, depending upon the seriousness of the violation. Examples of violations include, but are not limited to:

- Failure to honor prices submitted to the marketplace.
- Breach of the terms of the published in Request for Quotation/NIT.

6.00 SUPPLIER CONFIDENTIALITY

All information contained in this RFQ is confidential and shall not be disclosed, published or advertised in any manner without written authorization from BRPL. This includes all bidding information submitted.

All RFQ documents remain the property of BRPL and all suppliers are required to return these documents to BRPL upon request.

Suppliers who do not honor these confidentiality provisions will be excluded from participating in future bidding events.



7.00 **CONTACT INFORMATION**

Technical clarification, if any, as regards this RFQ shall be sought in writing and sent by post/courier to following address. The same shall not be communicated through email/phone

	Technical	Commercial
Contact Person	Mr. Sheshadri Krishnapura	Mr. Robin Sebastian
A J.J	BSES Rajdhani Power Ltd , 4 th Floor,	BSES Rajdhani Power Ltd , 1 st
Address	Building no. 20, Nehru Place, New Delhi 110019	Floor, C Block, BSES Bhawan, Nehru Place, New Delhi 110019
Email	Sheshadri.Krishnapura@relianceada.com	robin.sebastian@relianceada.com

8.00 **BID FORM**

8.01 The Bidder shall submit one "Original and one Copy of the Un-priced Bid Form, Price Schedules & Technical Data Sheets duly filled in as per attached specification/BOM etc enclosed.

9.0 **EMD**

The bidder shall furnish, as part of its bid, an EMD amounting Rs. 8,42,000/- as specified in the RFQ. The EMD is required to protect the Purchaser against the risk of Bidder's conduct which would warrant forfeiture.

The EMD shall be denominated in any of the following form:

- (a) Banker's Cheque / Demand Draft/Pay Order drawn in favour of BSES Rajdhani Power Ltd, payable at Delhi.
- (b) Bank Guarantee valid for One hundred Twenty (120) days after due date of submission or amended due date of submission drawn in favour of BSES Rajdhani Power Ltd, BSES Bhawan, Nehru Place, New Delhi 110019

The EMD may be forfeited in case of:

(a) The Bidder withdraws its bid during the period of specified bid validity

OR

- (b) The case of a successful Bidder, if the Bidder does not
 - (i) Accept the Purchase Order, or
 - (ii) Furnish the required performance security BG.

10.0 **BID PRICES**

10.01 Bidders shall quote for the entire Scope of Supply/Work with a break-up of prices for individual items and Taxes & Duties. The total Bid Price shall also cover all the Supplier's
 NIT: CMC/BR/19-20/SV/RS/SN/836 Page 7 of 53 Bidders seal & signature



obligations mentioned in or reasonably to be inferred from the Bidding Documents in respect of Design, Supply, Transportation to site, all in accordance with the requirement of Bidding Documents The Bidder shall complete the appropriate Price Schedules included herein, stating the Unit Price for each item & total Price with taxes, duties & freight upto destination.

- 10.02 The prices offered shall be inclusive of all costs as well as Duties, Taxes and Levies paid or payable during execution of the supply work, breakup of price constituents, should be there.
- 10.03 Prices quoted by the Bidder shall be "Firm" and not subject to any price adjustment during the performance of the Contract. A Bid submitted with an adjustable price/Price Variation Clause will be treated as non-responsive and rejected.
- 10.04 The qty break-up shown else-where in Price Schedule is tentative. The bidder shall ascertain himself regarding material required for completeness of the entire work. Any item not indicated but is required to complete the job, shall be deemed to be included in the prices quoted.

11.0 **BID CURRENCIES**

Prices shall be quoted in Indian Rupees Only.

12.0 **PERIOD OF VALIDITY OF BIDS**

- 12.01 Bids shall remain valid for 120 days from the due date of submission of the Bid & subsequent corrigendum/amendment/extension of due date of submission.
- 12.02 Notwithstanding Clause 12.01 above, the Purchaser may solicit the Bidder's consent to an extension of the Period of Bid Validity. The request and the responses thereto shall be made in writing and sent by post/courier.

13.0 **ALTERNATIVE BIDS**

Bidders shall submit Bids, which comply with the Bidding Documents. Alternative Bids will not be considered. The attention of Bidders is drawn to the provisions regarding the rejection of Bids in the terms and conditions, which are not substantially responsive to the requirements of the Bidding Documents.

14.0 **FORMAT AND SIGNING OF BID**

- 14.01 The original Bid Form and accompanying documents, clearly marked "Original Bid" and "copy" must be received by the Purchaser at the date, time and place specified pursuant to Clauses 15.0 and 16.0. In the event of any discrepancy between the original and the copy, the original shall govern.
- 14.02 The original and copies of the Bid shall be typed or written in indelible ink and shall be signed by the Bidder or a person or persons duly authorized to sign on behalf of the Bidder. Such authorization shall be indicated by written Power-of-Attorney accompanying the Bid.



14.03 The Bid shall contain no interlineations, erasures or overwriting except as necessary to correct errors made by the Bidder, in which case such corrections shall be initialed by the person or persons signing the Bid.

15.0 **SEALING AND MARKING OF BIDS**

- 15.01 Bid submission: One original, Copy-1, (hard copies) of all the Bid Documents shall be sealed and submitted to the Purchaser before the closing time for submission of the bid.
- 15.02 The Technical Documents and the EMD shall be enclosed in a sealed envelope and the said envelope shall be super scribed with —"Technical & EMD". The price bid shall be inside another sealed envelope with super scribed "Financial Bid". Both these envelopes shall be sealed inside another big envelope. All the envelopes should bear the Name and Address of the Bidder and marking for the Original, Copy-1, and the envelopes should be super scribed with —"Tender Notice No. & Due date of opening".
- 15.03 The Bidder has the option of sending the Bids in person. Bids submitted by Email/Telex/Telegram /Fax will be rejected. No request from any Bidder to the Purchaser to collect the proposals from Courier/Airlines/Cargo Agents etc shall be entertained by the Purchaser.

16.0 **DEADLINE FOR SUBMISSION OF BIDS**

- 16.01 The original Bid, together with the required copies, must be received by the Purchaser at the address specified earlier.
- 16.02 The Purchaser may, at its discretion, extend the deadline for the submission of Bids by amending the Bidding Documents, in which case all rights and obligations of the Purchaser and Bidders previously subject to the deadline will there after be subject to the deadline as extended.

17.0 **ONE BID PER BIDDER**

Each Bidder shall submit only one Bid by itself. **No Joint Venture is acceptable**. A Bidder who submits or participates in more than one Bid will cause all those Bids to be rejected.

18.0 **LATE BIDS**

Any Bid received by the Purchaser after the deadline for submission of Bids prescribed by the Purchaser, pursuant to Clause 16.0, will be declared "Late" and may be rejected and returned unopened to the Bidder.

19.0 MODIFICATIONS AND WITHDRAWAL OF BIDS

19.1 The Bidder is not allowed to modify or withdraw its Bid after the Bid's submission.

20.0 THE PURCHASER 'S RIGHT TO ACCEPT ANY BID AND TO REJECT ANY OR A LL BIDS

The Purchaser reserves the right to accept or reject any Bid and to annul the Bidding



process and reject all Bids at anytime prior to award of Contract, without thereby incurring any liability to the affected Bidder or Bidders or any obligation to inform the affected Bidder or Bidders of the grounds for the Purchaser's action.

21.0 AWARD OF CONTRACT/ ORDERS

- 21.01 The Purchaser will award the Contract to the successful Bidder whose Bid has been Determined to be the lowest-evaluated responsive Bid, provided further that the Bidder has been determined to be qualified to satisfactorily perform the Contract. Purchaser reserves the right to award order to other bidders in the tender, provided it is required for timely execution of project & provided he agrees to come to the lowest rate.
- 21.02 Though the contract is for Turnkey in nature, the Purchaser intends to issue 2 (two) separate Purchase/Work Orders viz
 - a) Purchase Order for Supply Portion
 - b) Work Order for Installation, Testing & Commissioning

Purchaser intends to award the business on a lowest bid basis, so suppliers are encouraged to submit the bid competitively. The decision to place purchase order/LOI solely depends on purchaser on the cost competitiveness across multiple lots, quality, delivery and bidder's capacity, in addition to other factors that Purchaser may deem relevant.

In the event of your bid being selected by purchaser (and / or its affiliates) and you subsequent DEFAULT on your bid; you will be required to pay purchaser (and / or its affiliates) an amount equal to the difference in your bid and the next lowest bid on the quantity declared in NIT/RFQ.

In case any supplier is found unsatisfactory during the delivery process, the award will be cancelled and BRPL reserves the right to award other suppliers who are found fit.

Qty Variation: The purchaser reserves the rights to vary the quantity by (+/-) 30% of the tender quantity.

Splitting of quantity: The purchaser reserves the right to distribute the tender quantity/packages on one or more eligible bidders at L1 bidder price to meet out the implementation timelines.

22.0 LETTER OF INTENT/ NOTIFICATION OF AWARD

The letter of intent/ Notification of Award shall be issued to the successful Bidder whose bids have been considered responsive, techno-commercially acceptable and evaluated to be the lowest (L1). The successful Bidder shall be required to furnish a letter of acceptance with in 7 days of issue of the letter of intent /Notification of Award by Purchaser. The date of LOI/LOA shall be treated as Start date of work.

23.0 CONTRACT PERFORMANCE BANK GAURANTEE

Within 15 days of the receipt of Notification of Award/ Letter of Intent/PO from the Purchaser, the successful Bidder shall furnish the Performance Bank Guarantee towards faithful performance of Contract for an amount of 10% (Ten percent) of the Contract Price. The Performance Bond



shall be valid upto completion period/handing over, whichever is earlier plus 3 months claim period. Upon submission of the performance security, the EMD shall be released.

"Notwithstanding anything stated in this agreement, It is agreed by the Seller that in case of default by the seller in furnishing the Performance Bank Guarantee, the purchaser/BRPL, without prejudice to the rights available with the purchaser, shall be entitled to retain a total sum not exceeding 120% of the amount of required performance bank guarantee for the tenure and upon the terms as specified in this agreement. It is agreed that the purchaser shall not be paying any interest for the said sum retained by the purchaser in lieu of default by the seller in furnishing the performance bank guarantee and no claim of any nature shall be maintainable from the side of seller, disputing the above said retention. Whereas, in case, after the deduction of above sum by the purchaser, if the seller at any point of time, submits the PBG of the required value and tenure and requests for the refund of the amount retained on this ground, the purchaser shall be releasing the money retained in lieu of PBG without any interest/cost."

24. **COMISSIONING PERIOD**

Supply, erection, testing & commissioning of entire system and integration with existing SCADA System within 10 weeks from the date of LOI/PO.

Successful bidder shall submit detailed project plan mentioning all project activities schedule to BRPL.

Section II: SPECIAL TERMS AND CONDITIONS OF CONTRACT

- 1.1. Bidders are requested to visit the site to understand the scope of work, site conditions and requirements prior to Bidding. Hence, no price/time escalation shall be admissible on these accounts.
- 1.2. The scope of this tender includes supply , survey , design , engineering , manufacturer , shop testing ,inspection , packing , dispatch , loading , unloading and storage at site, storage and construction insurance , assembly , erection ,structural , complete precommissioning checks , testing and commissioning at site.
- 1.3. Prices for all the activities shall be FIRM till the actual completion of the job. Statutory variation will be allowed for direct supplies only wherever breakup of Taxes & Duties are available in Price Bid. In case bidder has not submitted any price breakup, no variation on account of statuary variation shall be paid extra by BRPL.
- 1.4. Bidder has to submit the technical parameters with details of Spares with catalogue, reference codes etc.
- 1.5. Wherever BRPL specifications are not available relevant IS/IEC to be followed. All Drawings mentioned in the Tender Specification and other required for the completeness of the tender shall be submitted. Drawing submission process shall not be deemed complete of all the requirements are not complied during the submission of the same.



- 1.6. Bidder has to submit the Grid wise price bifurcation in bid. Unprice copy must be attached with the Part A. Reverse Auction will be carried out on Lump sum Basis/Total Landed Cost.
- 1.7. Any other material not specifically mentioned above but required for successful commissioning and operation is in the scope of bidder.
- 1.8. Successful bidder has to compliance the statutory compliance.
- 1.9. Successful Bidder has to depute the safety officer and quality officer separately at site for whole duration and they have to submit the safety report and quality report to BRPL E-I-C on weekly basis.
- 1.10. Successful bidder has to send the weekly progress report to BRPL EIC.
- 1.11. In case of any major deviation, deletion or addition which bidder may feel is relevant to this project & for its safe operation and completion of works; Bidder may clearly highlight and communicate the same to the purchaser with his bid.
- 1.12. Problem Troubleshooting & Restoration In Warranty Period For A Particular Material/Equipment:

Service Engineer Availability to Attend, Identify & Restore Defects (Minor) of materials/Equipment's under Guarantee Period within 48 Working Hours (Exclusion of Material Support Cases)

Spare Material Delivery for Restoration Of circuit (Major Defect) Under Guarantee Period within Two Weeks. Seller must keep Requisite Inventory of Critical Spares & Other Equipment's Covered in Guarantee Period to Restore Equipment within Two Weeks.

In Case Of Complete Replacement of material, complete material to Be Replaced within a Period of 2 Weeks.

1.13. PROJECT INFORMATION & COMPLETION

The contractor shall be fully responsible to complete the project in time. It is desired that the project should complete as per the schedule from the date of LOI or purchase order whichever is earlier. The detail completion schedule shall be prepared by vendor and shall be submitted at the time of detailed engineering for approval. Vendor has to submit the progress report fortnightly in the format attached with this tender/as asked by the Purchaser.

1.14. PROJECT IMPLEMETATION & EXECUTION CONTROL

The bidders are requested to submit the following along with the bid, about the project implementation & execution methodology.



- a) Write up/overview of project Plan
- b) Implementation Methodology
- c) Project Organization Chart for Representatives, Project Office & site office teams along with the functions.
- d) Bar Chart for various activities to achieve scheduled completion.

SECTION III: GENERAL TERMS AND CONDITIONS - SUPPLY

- **1.01** All the Bids shall be prepared and submitted in accordance with these instructions.
- **1.02** Bidder shall bear all costs associated with the preparation and delivery of its Bid, and the Purchaser will in no case shall be responsible or liable for these costs.
- 1.03 The Bid should be submitted by the Bidder in whose name the bid document has been issued and under no circumstances it shall be transferred /sold to the other party.
- **1.04** The Purchaser reserves the right to request for any additional information and also reserves the right to reject the proposal of any Bidder, if in the opinion of the Purchaser, the data in support of RFQ requirement is incomplete.
- 1.05 The Bidder is expected to examine all instructions, forms, terms & conditions and specifications in the Bid Documents. Failure to furnish all information required in the Bid Documents or submission of a Bid not substantially responsive to the Bid Documents in every respect may result in rejection of the Bid. However, the Purchaser's decision in regard to the responsiveness and rejection of bids shall be final and binding without any obligation, financial or otherwise, on the Purchaser.

2.0 **DEFINITION OF TERMS**

- **2.01** "Purchaser" shall mean BSES Rajdhani Power Limited, on whose behalf this bid enquiry is issued by its authorized representative / officers.
- 2.02 "Bidder" shall mean the firm who quotes against this bid enquiry issued by the Purchaser. "Supplier" or "Supplier" shall mean the successful Bidder and/or Bidders whose bid has been accepted by the Purchaser and on whom the "Letter of Acceptance" is placed by the Purchaser and shall include his heirs, legal representatives, successors and permitted assigns wherever the context so admits.
- **2.03** "Supply" shall mean the Scope of Contract as described.
- 2.04 "Specification" shall mean collectively all the terms and stipulations contained in those portions of this bid document known as RFQ, Commercial Terms & Condition, Instructions to Bidders, Technical Specifications and the Amendments, Revisions, Deletions or Additions, as may be made by the Purchaser from time to time.
- 2.05 "Letter of Acceptance" shall mean the official notice issued by the Purchaser notifying the Supplier that his proposal has been accepted and it shall include amendments thereto,



if any, issued by the Purchaser. The "Letter of Acceptance" issued by the Purchaser shall be binding on the "Supplier" The date of Letter of Acceptance shall be taken as the effective date of the commencement of contract.

- 2.06 "Month" shall mean the calendar month and "Day" shall mean the calendar day.
- **2.07** "Codes and Standards" shall mean all the applicable codes and standards as indicated in the Specification.
- **2.08** "Offer Sheet" shall mean Bidder's firm offer submitted to BRPL in accordance with the specification.
- **2.09** "Contract" shall mean the "Letter of Acceptance/Purchase Order" issued by the Purchaser.
- **2.10** "Contract Price" shall mean the price referred to in the "Letter of Acceptance/Purchase Order".
- 2.11 "Contract Period" shall mean the period during which the "Contract" shall be executed as agreed between the Supplier and the Purchaser in the Contract inclusive of extended contract period for reason beyond the control of the Supplier and/or Purchaser due to force majeure.
- **2.12** "Acceptance" shall mean and deemed to include one or more of the following as will be stipulated in the specification:
 - a) The written acceptance of material by the inspector at suppliers works to ship the materials.
 - b) Acceptance of material at Purchaser site stores after its receipt and due inspection/testing and release of material acceptance voucher.
 - c) Where the scope of the contract includes supplying, acceptance shall mean issue of necessary equipment / material takeover receipt after installation & commissioning and final acceptance.

3.0 CONTRACT DOCUMENTS & PRIORITY

3.01 Contract Documents: The terms and conditions of the contract shall consist solely of these RFQ conditions and the offer sheet.

4.0 SCOPE OF SUPPLY -GENERAL

- **4.01** The "Scope of Supply" shall be on the basis of Bidder's responsibility, completely covering the obligations, responsibility and supplies provided in this Bid enquiry whether implicit or explicit.
- **4.02** Bidder shall have to quote for the Bill of quantities as listed elsewhere.
- **4.03** All relevant drawings, data and instruction manuals.

5.0 QUALITY ASSURANCE AND INSPECTION

5.01 Immediately on award of contract, the bidder shall prepare detailed quality assurance plan/test procedure identifying the various stages of manufacture, quality checks



performed at each stage, raw material inspection and the Customer hold points. The document shall also furnish details of method of checking, inspection and acceptance standards / values and get the approval of Purchaser before proceeding with manufacturing. However, Purchaser shall have right to review the inspection reports, quality checks and results of suppliers in house inspection department which are not Customer hold points and the supplier shall comply with the remarks made by purchaser or his representative on such reviews with regards to further testing, rectification or rejection, etc. In case of standard items, BRPL shall forward the standard QAP which is to be followed by vendor during manufacturing.

- **5.02** Witness and Hold points are critical steps in manufacturing, inspection and testing where the supplier is obliged to notify the Purchaser in advance so that it may be witnessed by the Purchaser. Final inspection is a mandatory hold point. The supplier to proceed with the work past a hold point only after clearance by purchaser or a witness waiver letter from BRPL.
- 5.03 The performance of waiver of QA activity by Purchaser at any stage of manufacturing does not relieve the supplier of any obligation to perform in accordance with and meet all the requirements of the procurement documents and also all the codes & reference documents mentioned in the procurement document nor shall it preclude subsequent rejection by the purchaser.
- **5.04** On completion of manufacturing the items can only be dispatched after receipt of dispatch instructions issued by the Purchaser.
- 5.05 All in-house testing and inspection shall be done with out any extra cost. The in-house inspection shall be carried out in presence of BSES/BSES authorized third party inspection agency. Cost of Futile/abortive visit(s) shall be debited from the invoices
- 5.06 Purchaser reserves the right to send any material being supplied to any recognized laboratory for testing, wherever necessary and the cost of testing shall be borne by the Bidder. In case the material is found not in order with the technical requirement / specification, the charges along with any other penalty which may be levied is to be borne by the bidder. To avoid any complaint the supplier is advised to send his representative to the stores to see that the material sent for testing is being sealed in the presence of bidder's representative.

6.0 PACKING, PACKING LIST & MARKING

- **6.01 Packing:** Supplier shall pack or shall cause to be packed all Commodities in crates/boxes/drums/containers/cartons and otherwise in such a manner as shall be reasonably suitable for shipment by road or rail to BRPL, Delhi/New Delhi stores/site without undue risk of damage in transit.
- **6.02 Packing List:** The contents of each package shall be itemized on a detailed list showing the exact weight, extreme outside dimensions (length, width & weight) of each container/box/drum/carton, Item SAP Code, PO No & date. One copy of the packing list shall be enclosed in each package delivered.

7.01 PRICE BASIS FOR SUPPLY OF MATERIALS

a) Bidder to quote their prices on Landed Cost Basis and separate price for each Grid Packages.

FIRM prices for supply to BRPL Delhi/New Delhi stores inclusive of packing, forwarding, loading at manufacturer's premises, payment of GST.



- b) The above supply prices shall also include unloading at BRPL Delhi/New Delhi stores/site.
- c) Transit insurance will be arranged by Purchaser; however bidder to furnish required details in advance for arranging the same by Purchaser

8.0 TERMS OF PAYMENT AND BILLING – SUPPLY & INSTALLTION

Supply Part

- a) 70% prorata of supply value shall be payable against supply of equipment and materials within 30 days against receipt of material at site and submission of following documents duly certified by BRPL Project-in-charge:
 - i.Consignee copy of LR
 - ii.Detailed invoice showing commodity description, qty, unit & total price,
 - iii.Original certificate issued by BRPL confirming receipt of material at site & acceptance
 - iv. Dispatch clearance & inspection report issued by the inspection authority
 - v.Packing List, Test Reports
 - vi.Guarantee Certificate.
- b) 30% prorata after Installation, testing, Commissioning & Integration with SCADA duly certified by BRPL Project-in-charge and Handing Over of the entire Installation and submission of BG of 10% of contract value valid up to Defect Liability period plus 3 months towards Claim period.

Erection, Testing, Installation and Commissioning:

a) 100 % after Installation, testing, Commissioning & Integration with SCADA duly certified by BRPL Project-in-charge.

9.0 PRICE VALIDITY

9.01 All bids submitted shall remain valid, firm and subject to unconditional acceptance by BRPL Delhi for 120 days from the due date of submission & subsequent corrigendum/amendment/extension of due date of submission. For awarded suppliers/contractors, the prices shall remain valid and firm till contract completion.

10.0 PERFORMANCE GUARANTEE

- 10.01 Bank guarantee shall be drawn in favour of "BSES Rajdhani Power Ltd" as applicable. The performance Bank guarantee shall be in the format as specified by BRPL.
- **10.02** Contract performance bank guarantee of total 10% of the contract price shall be submitted within 15 days of award of contract with the validity till completion of the contract period.



10.03 Contractor shall submit the performance bank guarantee equivalent to the 10% of the contract value at the time of claiming the last payment as per clause no. 8.0 (Terms of payment and billing – SUPPLY), with the validity of the bank guarantee till Defect Liability Period plus 3 months.

"Notwithstanding anything stated in this agreement, It is agreed by the Seller that in case of default by the seller in furnishing the Performance Bank Guarantee, the purchaser/BRPL, without prejudice to the rights available with the purchaser, shall be entitled to retain a total sum not exceeding 120% of the amount of required performance bank guarantee for the tenure and upon the terms as specified in this agreement. It is agreed that the purchaser shall not be paying any interest for the said sum retained by the purchaser in lieu of default by the seller in furnishing the performance bank guarantee and no claim of any nature shall be maintainable from the side of seller, disputing the above said retention. Whereas, in case, after the deduction of above sum by the purchaser, if the seller at any point of time, submits the PBG of the required value and tenure and requests for the refund of the amount retained on this ground, the purchaser shall be releasing the money retained in lieu of PBG without any interest/cost."

11.0 FORFEITURE

- 11.01 Each Performance Bond established under Clause 10.0 shall contain a statement that it shall be automatically and unconditionally forfeited without recourse and payable against the presentation by BRPL of this Performance Bond, to the relevant bank referred to above, together with a simple statement that supplier has failed to comply with any term or condition set forth in the Contract.
- 11.02 Each Performance BG established under will be automatically and unconditionally forfeited without recourse if BRPL in its sole discretion determines that supplier has failed to comply with any term or condition set forth in the contract.

12.0 RELEASE

All Performance Bonds will be released without interest within seven (7) days from the last date up to which the Performance Bond has to be kept valid (as defined in Clause 10.0) except for the case set forth in Clause 21.0.

13.0 WARRANTY/DEFECTS LIABILITY PERIOD

13.01 The bidder to guarantee the materials / items supplied against any defect of failure, which arise due to faulty materials, workmanship or design for the entire defects liability period. The Defect liability period shall be 60 months from the date of Handing over of entire Installation.

If during the defects liability period any materials / items are found to be defective, these shall be replaced or rectified by the bidder at his own cost within 30 days from the date of receipt of intimation.



The bidder shall able to depute their service personnel within 48 hours in case of emergency and shall ensure the availability of manpower/spares for the same during warranty period.

14.0 RETURN, REPLACEMENT OR SUBSTITUTION.

BRPL shall give Supplier notice of any defective Commodity promptly after becoming aware thereof. BRPL may in its discretion elect to return defective Commodities to Supplier for replacement, free of charge to BRPL, or may reject such Commodities and purchase the same or similar Commodities from any third party. In the latter case BRPL shall furnish proof to Supplier of the cost of such substitute purchase. In either case, all costs of any replacement, substitution, shipping, labour and other related expenses incurred in connection with the return and replacement or for the substitute purchase of a Commodity hereunder should be for the account of Supplier. BRPL may set off such costs against any amounts payable by BRPL to Supplier. Supplier shall reimburse BRPL for the amount, if any, by which the price of a substitute Commodity exceeds the price for such Commodity as quoted in the Bid.

15.0 **EFFECTIVE DATE OF COMMENCEMENT OF CONTRACT:**

15.01 The date of the issuance of the Letter of Acceptance/Purchase Order shall be treated as the effective date of the commencement of Contract.

16.0 TIME – THE ESSENCE OF CONTRACT

16.01 The time and the date of completion of the "Supply" as stipulated in the Letter Of Acceptance / Purchase order issued to the Supplier shall be deemed to be the essence of the "Contract". The Supply has to be completed not later than the aforesaid Schedule and date of completion of supply.

17.0 THE LAWS AND JURISDICTION OF CONTRACT:

- 17.01 The laws applicable to this Contract shall be the Laws in force in India.
- 17.02 All disputes arising in connection with the present Contract shall be settled amicably by mutual consultation failing which shall be finally settled as per the rules of Arbitration and Conciliation Act, 1996 at the discretion of Purchaser. The venue of arbitration shall be at Delhi in India.

18.0 EVENTS OF DEFAULT

- **18.01** Events of Default. Each of the following events or occurrences shall constitute an event of default ("Event of Default") under the Contract:
 - (a) Supplier fails or refuses to pay any amounts due under the Contract;
 - (b) Supplier fails or refuses to deliver Commodities conforming to this RFQ/ specifications, or fails to deliver Commodities within the period specified in P.O. or any extension thereof



- (c) Supplier becomes insolvent or unable to pay its debts when due, or commits any act of bankruptcy, such as filing any petition in any bankruptcy, winding-up or reorganization proceeding, or acknowledges in writing its insolvency or inability to pay its debts; or the Supplier's creditors file any petition relating to bankruptcy of Supplier;
- (d) Supplier otherwise fails or refuses to perform or observe any term or condition of the Contract and such failure is not remediable or, if remediable, continues for a period of 30 days after receipt by the Supplier of notice of such failure from BRPL.

19.0 CONSEQUENCES OF DEFAULT.

- (a) If an Event of Default shall occur and be continuing, BRPL may forthwith terminate the Contract by written notice.
- (b) In the event of an Event of Default, BRPL may, without prejudice to any other right granted to it by law, or the Contract, take any or all of the following actions;
 - (i) present for `to the relevant bank the Performance Bond;
 - (ii) Purchase the same or similar Commodities from any third party; and/or
 - (iii) Recover any losses and/or additional expenses BRPL may incur as a result of Supplier's default

20.0 LIQUIDATED DAMAGES

- **20.01** If supply of items / equipment is delayed beyond the supply schedule as stipulated in LOI/PO, then the Supplier shall be liable to pay the Purchaser for delay a sum of 1 % (one percent) of the basic (ex-works) price for every week of delay or part thereof for individual mile stone deliveries.
- **20.02** The total amount for delay under the contract will be subject to a maximum of ten (10%) percent of the total contract value.
- **20.03** The Purchaser may, without prejudice to any method of recovery, deduct the amount for such damages from any amount due or which may become due to the Supplier or from the Performance Bond or file a claim against the supplier.

21.0 STATUTORY VARIATION IN TAXES AND DUTIES

The total order value shall remain **FIRM** within stipulated delivery period and shall <u>not</u> be adjusted on account of any price increase/variations in commodities & raw materials. However Statutory Taxes, duties and Levies imposed by Competent Authorities by way of fresh notification(s) within the stipulated delivery period shall be borne by BRPL on submission of necessary documents claiming such variation. The variation will be applicable only on such value wherever price breakup of same is submitted by vendor/available in PO/WO



The company reserves the right to review/change the terms & conditions of the Purchase Order/Work Order prospectively w.e.f. the date of implementation of GST to give effect/take care the impact of GST, if required.

22.0 FORCE MAJEURE

22.01 General

An "Event of Force Majeure" shall mean any event or circumstance not within the reasonable control directly or indirectly, of the Party affected, but only if and to the extent that:

- (i) Such event or circumstance materially and adversely affects the ability of the affected Party to perform its obligations under this Contract, and the affected Party has taken all reasonable precautions, due care and reasonable alternative measures in order to prevent or avoid the effect of such event on the affected party's ability to perform its obligations under this Contract and to mitigate the consequences thereof.
- (ii) For the avoidance of doubt, if such event or circumstance would not have materially and adversely affected the performance of the affected party had such affected party followed good industry practice, such event or circumstance shall not constitute force majeure.
- (iii) Such event is not the direct or indirect result of the failure of such Party to perform any of its obligations under this Contract.
- (iv) Such Party has given the other Party prompt notice describing such events, the effect thereof and the actions being taken in order to comply with above clause.
- **22.02** Specific Events of Force Majeure subject to the provisions of above clause, Events of Force Majeure shall include only the following to the extent that they or their consequences satisfy the above requirements:
 - (i) The following events and circumstances:
 - a) Effect of any natural element or other acts of God, including but not limited to storm, flood, earthquake, lightning, cyclone, landslides or other natural disasters.
 - b) Explosions or fires
 - (ii) War declared by the Government of India, provided that the ports at Mumbai are declared as a war zone.
 - (iii) Dangers of navigation, perils of the sea.
- 22.03 Notice of Events of Force Majeure If a force majeure event prevents a party from performing any obligations under the Contract in part or in full that party shall:
 - i) Immediately notify the other party in writing of the force majeure events within 7(seven) working days of the occurrence of the force majeure event
 - ii) Be entitled to suspend performance of the obligation under the Contract which is affected by force majeure event for the duration of the force majeure event.
 - iii) Use all reasonable efforts to resume full performance of the obligation as soon as practicable
 - iv) Keep the other party informed of all such efforts to resume full performance of the obligation on a regular basis.
 - v) Provide prompt notice of the resumption of full performance or obligation to the other party.
- **22.04** Mitigation of Events of Force Majeure Each Party shall:



- (i) Make all reasonable efforts to prevent and reduce to a minimum and mitigate the effect of any delay occasioned by an Event of Force Majeure including recourse to alternate methods of satisfying its obligations under the Contract;
- (ii) Use its best efforts to ensure resumption of normal performance after the termination of any Event of Force Majeure and shall perform its obligations to the maximum extent practicable as agreed between the Parties; and
- (iii) Keep the other Party informed at regular intervals of the circumstances concerning the event of Force Majeure, with best estimates as to its likely continuation and what measures or contingency planning it is taking to mitigate and or terminate the Event of Force Majeure.
- 22.05 Burden of Proof In the event that the Parties are unable in good faith to agree that a Force Majeure event has occurred to an affected party, the parties shall resolve their dispute in accordance with the provisions of this Agreement. The burden of proof as to whether or not a force Majeure event has occurred shall be upon the party claiming that the force majeure event has occurred and that it is the affected party.
- 22.06 Termination for Certain Events of Force Majeure. If any obligation of any Party under the Contract is or is reasonably expected to be delayed or prevented by a Force Majeure event for a continuous period of more than 3 months, the Parties shall promptly discuss in good faith how to proceed with a view to reaching a solution on mutually agreed basis. If a solution on mutually agreed basis cannot be arrived at within a period of 30 days after the expiry of the period of three months, the Contract shall be terminated after the said period of 30 days and neither Party shall be liable to the other for any consequences arising on account of such termination.
- **22.07** The Purchaser may terminate the contract after giving 7(seven) days notice if any of following occurs:
 - a) Contractor fails to complete execution of works within the approved schedule of works, terms and conditions
 - b) In case the contractor commits any Act of Insolvency, or adjudged insolvent
 - c) Has abandoned the contract
 - d) Has failed to commence work or has suspended the progress of works
 - e) Has failed to proceed the works with due diligence and failed to make such due progress
- **22.08** Limitation of Force Majeure event. The Supplier shall not be relieved of any obligation under the Contract solely because cost of performance is increased, whether as a consequence of adverse economic consequences or otherwise.
- **22.09** Extension of Contract Period due to Force Majeure event The Contract period may be extended by mutual agreement of Parties by way of an adjustment on account of any period during which an obligation of either Party is suspended due to a Force Majeure event.
- 22.10 Effect of Events of Force Majeure. Except as otherwise provided herein or may further be agreed between the Parties, either Party shall be excused from performance and neither Party shall be construed to be in default in respect of any obligations hereunder, for so long as failure to perform such obligations shall be due to and event of Force Majeure."



23.0 TRANSFER AND SUB-LETTING

23.01 The Supplier shall not sublet, transfer, assign or otherwise part with the Contract or any part thereof, either directly or indirectly, without prior written permission of the Purchaser.

24.0 RECOVERIES

24.01 When ever under this contract any money is recoverable from and payable by the bidder, the purchaser shall be entitled to recover such sum by appropriating in part or in whole by detecting any sum due to which any time thereafter may become due from the supplier in this or any other contract. Should the sum be not sufficient to cover the full amount recoverable the bidder shall pay to the purchaser on demand the remaining balance.

25.0 WAIVER

25.01 Failure to enforce any condition herein contained shall not operate as a waiver of the condition itself or any subsequent breach thereof.

26.0 INDEMNIFICATION

Notwithstanding contrary to anything contained in this RFQ, Supplier shall at his costs and risks make good any loss or damage to the property of the Purchaser and/or the other Supplier engaged by the Purchaser and/or the employees of the Purchaser and/or employees of the other Supplier engaged by the Purchaser whatsoever arising out of the negligence of the Supplier while performing the obligations under this contract.

27.0 **DOCUMENTATION:**

The Bidder's shall procure all equipment from BRPL approved sources as per attached specifications. The Bidder's shall submit 5 copies of Material/Type Test Certificates, O&M Manuals, and Approved & As-built drawings. The Bidder's shall ensure for the strict compliance to the specifications and Field Quality Procedures issued by BRPL Engineer in-charge.

28.0 <u>COMMISSIONING SPARES</u>

28.01 Commissioning Spares shall be deemed to be included in the quoted



<u>SECTION IV</u> PRICE FORMAT – SUPPLY & INSTALLATION

Format for Price Quotation (As per BoQ mentioned in Technical Document)

	Name of Substati on/Loca tion	RTU Hardware Supply (A)		RTU Hardware Installation Testing & Commissioning(B)		Supply of IEC 61850 Switches for IED integration (C)		Supply of Adaptation Material (D)		Services for Adaptation Material (E)		Total Amoun t (Lande
S. No.		Qua ntity	Amo unt (Lan ded Price Inclu ding GST & Freig ht)	Qua ntity	Amount (Landed Price Includin g GST)	Qua ntity	Amount(Landed Price Includin g GST & Freight)	Qua ntity	Amount(Landed Price Includin g GST & Freight)	Qua ntity	Amo unt (Land ed Price Inclu ding GST)	Includi ng GST & Freight) A+B+C +D+E
1	Paschim Puri	1 Lot		1 Lot		1 Lot		1 Lot		1 Lot		
2	G-2 Pappank alan	1 Lot		1 Lot		1 Lot		1 Lot		1 Lot		
3	Mukerje e Park	1 Lot		1 Lot		1 Lot		1 Lot		1 Lot		
4	Sagarpur	1 Lot		1 Lot		1 Lot		1 Lot		1 Lot		
5	Udyog Nagar	1 Lot		1 Lot		1 Lot		1 Lot		1 Lot		
6	Mayapur i	1 Lot		1 Lot		1 Lot		1 Lot		1 Lot		
7	Nangloi Water Works	1 Lot		1 Lot		1 Lot		1 Lot		1 Lot		
8	East of Kailash	1 Lot		1 Lot		1 Lot		1 Lot		1 Lot		
9	Defence Colony	1 Lot		1 Lot		1 Lot		1 Lot		1 Lot		
10	Vasant Kunj D- Block	1 Lot		1 Lot		1 Lot		1 Lot		1 Lot		
11	Kilokari	1 Lot		1 Lot		1 Lot		1 Lot		1 Lot		
12	Batra	1 Lot		1 Lot		1 Lot		1 Lot		1 Lot		
13	Tughlak abad	1 Lot		1 Lot		1 Lot		1 Lot		1 Lot		
14	Okhla Phase-1	1 Lot		1 Lot		1 Lot		1 Lot		1 Lot		
15	IIT	1 Lot		1 Lot		1 Lot		1 Lot		1 Lot		
	Total (Rs.) INR											

NOTE:

- 1 Training to BRPL Engineers & Factory Inspections shall be in Vendor's scope as per specification.
- 2 Dismantling of Old RTU and Cable shall be vendor's Scope as per specification.
- 3 Transportation of Scrap Material from Site to Scrap Stores (Within Delhi) shall be vendor's Scope as per specification.



4 The discount received after the RA and final negotiation, w.r.t the initial financial bid shall be Applied on all line Packages on a pro-rata basis.

SECTION V

GENERAL TERMS & CONDITIONS - ERECTION, TESTING & COMMISSIONING

1. **DEFINITIONS and INTERPRETATION**

The following terms shall have the following meanings:

- 1.1 "Company": means BSES Rajdhani Power Ltd, a company incorporated under the Companies Act 1956 and having its office at BSES Bhawan, Nehru Place, New Delhi 110 019, which expression shall include its authorized representatives, agents, successors and assigns.
- 1.2 "Contractor": shall mean the successful Tenderer / vendor to whom the contract has been awarded
- 1.3 "Rate": The unit rates for the work to be carried out at site shall be as per finalized unit rates through tender. The finalized rates shall be firm for the entire duration of work to be carried out by the Contractor under the work order and are not subject to escalation for any reason whatsoever.
- 1.4. CONTRACT SPECIFICATION: The terms "CONTRACT Specification" shall mean the Technical specification of the work as agreed by you and description of work as detailed in Annexure-I enclosed herewith and all such particulars mentioned directly/referred to or implied as such in the contract.
- 1.5 SITE: The terms "Site" shall mean the working location in BRPL area. Under this tender, working location shall be as mentioned elsewhere.
- 1.6 ENGINEER IN CHARGE: "Engineer In-charge" means the Company's authorized representative for the purpose of carrying out the work.

2. EXAMINATION OF SITE AND LOCAL CONDITIONS:

The contractor is deemed to have visited the site of the work and ascertained therefore all site conditions and information pertaining to his work. The company shall not accept any claim whatsoever arising out of the difficult site/terrain/local conditions, if any.

3. LANGUAGE AND MEASUREMENT:

The CONTRACT issued to the contractor by the company and all correspondence and documents relating to the CONTRACT placed on the Contractor shall be written in English language.

Metric System shall be followed for all dimension, units etc.

5. **RATES**:



The rates finalized for this order shall be firm for the entire duration of work carried out by the Contractor under the order and are not subject to any variation and escalation for any reason whatsoever.

The cost of insurance during loading/unloading of materials/ equipments during its storage and handling/erection at site for installation is included in the contractor's scope and value is included in the unit rates finalized.

The unit rates finalized are also inclusive of barricading and watch & ward during execution and no separate charges shall be paid for the same.

The cost of training of BRPL Official shall be included in the prices quoted by vendor.

6. TAXES AND DUTIES:

Prices are inclusive of all taxes and duties and GST. However, IT as per applicable rate will be deducted from your bills as Tax Deduction at Source (TDS). The order involves only services and labour hence WCT/VAT not applicable to the order.

The total order value shall remain **FIRM** within stipulated delivery period and shall <u>not</u> be adjusted on account of any price increase/variations in labour. However Statutory Taxes, duties and Levies imposed by Competent Authorities by way of fresh notification(s) within the stipulated delivery period shall be borne by BRPL on submission of necessary documents claiming such variation. The variation will be applicable only on such value wherever price breakup of same is submitted by vendor/available in PO/WO.

8. DEFECT LIABILITY PERIOD:

Work executed shall be guaranteed against any defect or failure which may arise due to faulty materials, design or workmanship for a period of 60 months from the date of commissioning or handing over of entire installation whichever is earlier.

If during the Defect Liability Period any materials/ items are found to be defective, these shall be replaced or rectified by the bidder at his own cost within 30 days from the date of receipt of intimation.

9. PERFORMANCE GUARANTEE

- **9.01** Bank guarantee shall be drawn in favour of "BSES Rajdhani Power Ltd" as applicable. The Performance Bank guarantee shall be in the format as specified by BRPL.
- **9.02** Contract performance bank guarantee of total 10% of the contract price shall be submitted within 15 days of award of contract with the validity till completion of the contract period.



9.03 Contractor shall submit the performance bank guarantee equivalent to the 10% of the contract value at the time of claiming the last payment as per clause no. of TERMS OF PAYMENT (Erection, Testing & Commissioning)), with the validity of the bank guarantee till Defect Liability Period plus 3 months.

"Notwithstanding anything stated in this agreement, It is agreed by the Seller that in case of default by the seller in furnishing the Performance Bank Guarantee, the purchaser/BRPL, without prejudice to the rights available with the purchaser, shall be entitled to retain a total sum not exceeding 120% of the amount of required performance bank guarantee for the tenure and upon the terms as specified in this agreement. It is agreed that the purchaser shall not be paying any interest for the said sum retained by the purchaser in lieu of default by the seller in furnishing the performance bank guarantee and no claim of any nature shall be maintainable from the side of seller, disputing the above said retention. Whereas, in case, after the deduction of above sum by the purchaser, if the seller at any point of time, submits the PBG of the required value and tenure and requests for the refund of the amount retained on this ground, the purchaser shall be releasing the money retained in lieu of PBG without any interest/cost."

10. COMPLETION PERIOD

You are required to mobilize your manpower and Tools & Tackles and furnish a list of equipments to be used for erection and commence the execution activity as per instructions of Engineer In-charge. The entire erection work should be completed **within 10 weeks** from the date of issue of LOI. The detailed schedule and milestone completion dates would be as per the contract schedules given from time to time by Engineer In-charge at site. You shall submit a weekly progress report to Engineer In charge.

11. CLEANLINESS

All debris shall be removed and disposed of at assigned areas on daily basis. Surplus excavated earth shall be disposed of in an approved manner. In short, you shall be fully responsible for keeping the work site clean at all times. In case of non- compliance, company shall get the same done at Contractor's risk and costs.

12. COMMISSIONING & ACCEPTANCE TEST:

After completion of the work, the Contractor shall conduct trial run/ operation in the presence of Engineer In charge. During such trial run the system shall be operated under the supervision of the Contractor. If any rectification/modification required during this period the Contractor shall do all necessary measures.

On satisfactory completion of above, the system shall be deemed to have energized and placed in commercial operation. The Engineer In Charge will issue an acceptance certificate.

13. WORK COMPLETION CERTIFICATION, HANDING OVER.

The work carried out by the Contractor under this order has to be certified by Engineer In-charge for satisfactory completion of work allotted to the contractor with respect to specifications / Field Quality Procedures as per applicable standards. In case of modification/correction to be carried out, contractor shall carry out the said modifications/correction without additional cost. The



Contractor shall remain in close contact with Engineer In-Charge at site to report the general findings of the fieldwork during the initial as well as later stage of the work at site.

The contractor shall be solely responsible for any shortage or damage of materials issued to them handling of and / or in storage and erection at site and cost of the same will be recovered from the contractor as certified by Engineer In-Charge. Contractor must submit a periodical material reconciliation statement in the approval format with every Running Bill raise by him or end of every month whichever is earlier. The contractor shall maintain an accurate and exhaustive record detailing out the list of all items received by him for the purpose of erection and keep such record open for the inspection of the company.

14. LIQUIDATED DAMAGES

14.1 Liquidated Damages: In the event of any delay in completion of the work beyond the stipulated time given by in order due to reasons solely attributable to the Contractor, the Contractor shall pay to the Company liquidated damages.

If the Contractor failed perform the services within the time period specified in the order, the Company shall, without prejudice to its other remedies under the contract, deduct liquidated damages a sum equivalent to 1 % of the order value for each week or part there of delay until the actual date of completion up to a maximum deduction of 10% of total order value or remaining value. Once the maximum is reached to Company may consider termination of contract without any liabilities to Company.

Engineer In charge should specifically mention the amount of LD levied on the bill of contractor.

15. SAFETY CODE:

The Contractor shall ensure adequate safety precautions at site as required under the law of the land and shall be entirely responsible for the complete safety of their workman as well as other workers at site and premises. The contractor shall not deploy any worker below the age of 18 years.

The contractor shall observe the safety requirements as laid down in the contract and in case of sub-contract (only after written approval of company); it shall be the responsibility of main contractor that all safety requirements are followed by the employees and staff of the sub-contractor.

The contractor employing two hundred employees or more, including contract workers, shall have a safety coordinator in order to ensure the implementation of safety requirements of the contract and a contractor with lesser number of employees, including contract workers, shall nominate one of his employees to act as safety coordinator who shall liaise with the safety officer on matters relating to safety and his name shall be displayed on the notice board at a prominent place at the work site.

The contractor shall be responsible for non-compliance of the safety measures, implications, injuries, fatalities and compensation arising out of such situations or incidents.



In case of any accident, the contractor shall immediately submit a statement of the same to the owner and the safety officer, containing the details of the accident, any injury or causalities, extent of properly damage and remedial action taken to prevent recurrence and in addition, the contractor shall submit a monthly statement of the accidents to the owner at the end of each month.

PENALTY:

15.1 Penalty: A penalty of 10% of bill amount shall be levied in each case of non-compliance of safety practices and site cleanliness.

16. STATUTORY OBLIGATIONS:

The Contractor shall take all steps as may be necessary to comply with the various applicable laws/rules including the provisions of contract labour (Regulation & Abolition Act) 1970 as amended, minimum wages Act, 1984, Workman Compensation Act, ESI Act, PF Act, Bonus Act and all other applicable laws and rules framed there under including any statutory approval required from the Central/State Govt. Ministry of Labour. Broadly, the compliance shall be as detailed below, but not limited to:

- a) Labour License under Contract Labour Act (R & A) Act 1970
- b) PF Code No. and all employees to have PF A/c No. under PF every Act, 1952.
- c) All employees to have a temporary or permanent ESI Card as per ESI Act.
- d) ESI Registration No.
- e) GST registration number, if applicable.
- f) PAN No.
- g) Work Contract Tax Registration Number/ VAT Registration.

(Engineer-in-charge responsible for execution of the job should obtain a copy of Labour License before start of the work by the contractor.)

The Contractor must follow:

- a) Third party Insurance Policy before start of work.
- b) To follow Minimum Wages A ct prevailing in the state.
- c) Salary / Wages to be distributed in presence of representative of Company's representative not later than 7th of each month.
- d) To maintain Wage- cum Attendance Register.
- e) To maintain First Aid Box at Site.
- f) Latest P.F. and E.S.I. challans pertaining to the period in which work was undertaken along with a certificate mentioning that P.F. and E.S.I. applicable to all the employees has been deducted and deposited with the Authorities within the time limits specified under the respective Acts.
- g) Workman Compensation Policy. {If applicable}
- h) Labour license before start of work. {If applicable}

17. WORKMAN COMPENSATION:

The Contactor shall take insurance policy under the Workman Compensation Act to cover such workers who are not covered under ESI and PF by the Contractor however engaged to undertake



the jobs covered under this order and a copy of this insurance policy will be given to Company for reference and records. This insurance policy shall be kept valid at all times. In case there are no worker involve other than those who are covered under ESI and PF by the Contractor, the Contractor shall certify for the same,

The contractor shall keep the company indemnified at all times, against all claims of compensation under the provision of Workmen Compensation Act 1923 and as amended from time to time or any compensation payable under any other law for the time being workman engaged by the contractor/sub-contractor/sub-agent in carrying out the job involved under this work order and against costs and expenses, if any, incurred by the company in connection therewith and without prejudice to make any recovery.

The company shall be entitled to deduct from any money due to or to become due to the Contractor, moneys paid or payable by way of compensation as aforesaid or cost or expenses in connection with any claims thereto and the Contractor shall abide by the decision of the Company as to the sum payable by the Contractor under the provisions of this clause.

ACCIDENTAL INSURANCE POLICY FOR LIFE COVER:

Before commencing the execution of the work the CONTRACTOR shall take Accidental insurance policy for the staff engaged by him for this work to insure against any loss of life which may occur during the contract for the work of the COMPANY. The policy shall have coverage of Rs. 10 Lacs (Table C- Death + Permanent Total Disability + Partial permanent Disability due to external accidents). The Contractor shall be responsible for on the spot same day claim settlement with the victim's legal heirs without waiting for settlement by insurance claim without any liability on BRPL. The premium amount for such life cover policy shall be bourne by the contractor. The contractor shall furnish copy of policy when demanded by BRPL.

18. STAFF AND WORKMAN

It shall be responsibility of contractor

- (a) To obtain Contract Labour License from the concerned authorities and maintain proper liaison with them. Necessary Forms for obtaining Labour License would be issued by the company. However you will bear all expenses for obtaining Labour license and registration in PF Department for your scope of work. You will deposit PF of your staff/laborer each month and all related documents should be furnished to us.
- b) To obtain workman insurance cover against deployment of workers etc.
- (II) To maintain, proper records relating to workmen employed, in the form of various Registers, namely,
- a) Register of workmen.
- b) Register of muster roll.
- c) Register of overtime.
- d) Register of wages.
- e) Any other register as per latest amendment Labour Act.

The records shall be in the prescribed formats only.



- (III) To disburse monthly wages to your workers/ supervisors in time and in the presence of Company representatives or as directed by the Labour authorities.
- (IV) To maintain proper liaison with the Project authorities, local police and all other government and local bodies.
- (V) To pay your workmen at least not less than the minimum prescribed wages as per state/Central Labour laws as may be, applicable. The contractor shall, be responsible for compliance of all the provisions of minimum Wages Act, PF, ESIC Act workmen Compensation Act and Contract Labour Regulation & Abolition Act the rules made there under. In case of noncompliance of the statutory requirements. The company would take necessary action at the risk and cost of the Contractor.
- (VI) To employ required number of skilled/semi-skilled and unskilled workmen as per site requirement to complete the entire project as per schedule. To provide safety shoes, safety helmets, safety belts, gloves etc. to your worker/staff as per requirement during erection work.
- (VII) To employ necessary engineering and supervisory staff for completion of the Project in time. While day-to-day management of the site and supervision of the works shall be the responsibility of your Engineer In charge, he will report to the Engineer in charge to assist him to discharge the overall responsibility of the execution of the project.

19. THIRD PARTY INSURANCE

Before commencing the execution of the work the contractor shall take third party insurance policy to insure against any damage or loss or injury which may occur to any property / public property or to any person or any employee or representative of any outside Agency/ the company engaged or not engaged for the work of the company, by or arising out of the execution of the work or temporary work or in carrying out of this Agreement. For third party insurance policies, the contractor shall be responsible for settlement of claims with the underwriters without any liability on the purchaser / owner and will arrange replacements / rectification expeditiously without a waiting settlement by insurance claim at contractors own cost.

20. SECURITY

Adequate number of trained Security Guards shall be deployed both at the storage—yard and stores as well as places of work to prevent theft and pilferage of material and accessories and various other materials. All security rules and safety rules enforced at site by company shall be strictly observed.

21. ENVIRONMENTAL, HEALTH & SAFETY PLAN:

Contractor will make ensure that the Environment, Health & Safety (EHS) requirements are clearly understood and faithfully implemented at all levels at site as per instruction of Company. Contractors must comply with these requirements:

- a) Comply with all of the elements of the EHS Plan and any regulations applicable to the work
- b) Comply with the procedures provided in the interests of Environment, Health and Safety
- c) Ensure that all of their employees designated to work are properly trained and competent



- d) Ensure that all plant and equipment they bring on to site has been inspected and serviced in accordance with legal requirement and manufacturer's or suppliers' instructions
- e) Make arrangements to ensure that all employees designated to work on or visit the site present themselves for site induction prior to commencement of work
- f) Provide details of any hazardous substances to be brought onsite
- g) Ensure that a responsible person accompanies any of their visitors to site

All contractors staff is accountable for the following:

- 1. Use the correct tools and equipment for the job and use safety equipment and protective clothing supplied, e.g. helmets, goggles, ear protection, etc. as instructed
- 2. Keep tools in good condition
- 3. Report to the Supervisor any unsafe or unhealthy condition or any defects in plant or equipment
- 4. Develop a concern for safety for themselves and for others
- 5. Prohibit horseplay
- 6. Not to operate any item of plant unless they have been specifically trained and are authorized to do so.

22. TEST CERTIFICATE & QUALITY ASSURANCE:

The Contractor shall procure all equipment from genuine sources as approved by the Company and as per Company specifications. The Contractor shall submit all the test certificates and joint inspection reports related to major equipment wherever applicable. The contractor shall ensure for the strict compliance to the specifications and Field Quality Procedures issued by company / Engineer in-charge.

23. <u>SUB-CONTRACTING / SUBLETTING:</u>

CONTRACTOR shall not assign or transfer the whole or any part of this Work Order or any other benefits accruing there from nor shall it subcontract / sublet the whole or any part of the Works without the prior written consent of COMPANY.

In the event the contractor assigns this work order, contractor's assignees shall be bound by the terms and conditions of this work order and shall, if deemed necessary by COMPANY at the time of such assignment, undertake in writing to be so bound by this Work Order.

Notwithstanding the subletting / subcontracting of any portion of the works, contractor shall remain wholly responsible for the carrying out, completion and satisfactory execution of Works in all respects in accordance with this Work Order, specification, approved drawings and data sheets.

24. INDEMNITY:



Contractor shall indemnify and save harmless COMPANY against and from any and all liabilities, claims, damages, losses or expenses arising due to or resulting from:

- a) any breach non-observance or non-performance by contractor or its employees or agents of any of the provisions of this Work Order.
- b) any act or omission of contractor or its employees or agents.
- c) any negligence or breach of duty on the part of contractor, its employees or agents including any wrongful use by it or them of any property or goods belonging to or by COMPANY.

Contractor shall at all times indemnify COMPANY against all liabilities to other persons, including he employees or agents of COMPANY or contractor for bodily injury, damage to property or other loss which may arise out of or in consequence of the execution or completion of Works and against all costs charges and expenses that may be occasioned to COMPANY by the claims of such person.

25. EVENTS OF DEFAULTS:

COMPANY may, without prejudice to any of its other rights or remedies under the Work Order or in law, terminate the whole or any part of this Work Order by giving written notice to the Contractor, if in the opinion of COMPANY, contractor has neglected to proceed with the works with due diligence or commits a breach of any of the provisions of this work order including but not limited to any of the following cases:

- a) Failing to complete execution of work within the terms specified in this work order.
- b) Failing to complete works in accordance with the approved schedule of works.
- c) Failing to meet requirements of specifications, drawings, and designs as approved by COMPANY.
- d) Failing to comply with any reasonable instructions or orders issued by COMPANY in connection with the works.
- e) Failing to comply with any of the terms or conditions of this work order.

In the event COMPANY terminates this work order, in whole or in part, on the occurrence of any event of default, COMPANY reserves the right to engage any other subcontractor or agency to

complete the work or any part thereof, and in addition to any other right COMPANY may have under this work order or in law including without limitation the right to penalize for delay under clause 15.0 of this work order, the contractor shall be liable to COMPANY for any additional costs that may be incurred by COMPANY for the execution of the Work.

26 RISK & COST:

If the Contractor of fails to execute the work as per specification / as per the direction of Engineer's In-change within the scheduled period and even after the extended period, the contract shall got cancel and company reserves the right to get the work executed from any other source at the Risk & Cost of the Contractor. The Extra Expenditure so incurred shall be debited to the Contractor.

27. ARBITRATION:



Any dispute or difference arising out of this Purchase Order shall be discussed by the Purchaser and Supplier. Both shall endeavor to reach an amicable settlement within a period of Thirty (30) days. If an agreement could not be reached within this period then the dispute shall be referred to arbitration under the Indian Arbitration and Conciliation Act-1996, as may be amended from time to time. The venue of arbitration shall be Delhi.

The award shall be a reasoned award and shall be final and binding on both the parties and shall not be subjected to appeal. Subject to arbitration the Courts at Delhi shall have exclusive jurisdiction over all matters arising under this Purchase Order. During pendency of arbitration the parties shall continue to perform respective obligations under this Purchase Order.

28. FORCE MAJEURE:

28.1 General:

An "Event of Force Majeure" shall mean any event or circumstance not within the reasonable control, of the Party affected, but only if and to the extent that:

- (i) Such event or circumstance, despite the exercise of reasonable diligence, could not have been prevented, avoided or reasonably foreseen by such Party;
- (ii) Such event or circumstance materially and adversely affects the ability of the affected Party to perform its obligations under this Contract, and the affected Party has taken all reasonable precautions, due care and reasonable alternative measures in order to prevent or avoid the effect of such event on the affected parties ability to perform its obligations under this Contract and to mitigate the consequences thereof. For the avoidance of doubt, if such event or circumstance would not have materially and adversely affected the performance of the affected party had such affected party followed good industry practice, such event or circumstance shall not constitute force majeure.
- (iii) Such event is not the direct or indirect result of the failure of such Party to perform any of its obligations under this Contract; and
- (iv) Such Party has given the other Party prompt notice describing such events, the effect thereof and the actions being taken in order to comply with above clause

28.2 Specific Events of Force Majeure:

Subject to the provisions of above clause, Events of Force Majeure shall include only the following to the extent that they or their consequences satisfy the above requirements: The following events and circumstances:

- (i) Effect of any natural element or other acts of God, including but not limited to storm, flood, earthquake, lightning, cyclone, landslides or other natural disasters, and
- (ii) Explosions or fires
- (iii) Declaration of the Site as war zone.



Any order, regulation, directive, requirement from any Governmental, legislative, executive or judicial authority.

28.3 Notice of Events of Force Majeure

If a force majeure event prevents a party from performing any obligations under the Contract in part or in full, that party shall:

- (i) Immediately notify the other party in writing of the force majeure events within 2 working days of the occurrence of the force majeure event
- (ii) Be entitled to suspend performance of the obligation under the Contract which is affected by force majeure event for the duration of the force majeure event
- (iii) Use all reasonable efforts to resume full performance of the obligation as soon as practicable
- (iv) Keep the other party informed of all such efforts to resume full performance of the obligation on a regular basis
- (v) Provide prompt notice of the resumption of full performance or obligation to the other party.

28.4 Mitigation of events of force majeure:

The Contractor shall:

- (i) Make all reasonable efforts to prevent and reduce to a minimum and mitigate the effect of any delay occasioned by an Event of Force Majeure, including applying other ways in which to perform the Contract;
- (ii) Use its best efforts to ensure resumption of normal performance after the termination of any Event of Force Majeure and shall perform its obligations to the maximum extent practicable as agreed between the Parties; and Keep the Company informed at regular intervals of the circumstances concerning the event of Force Majeure, with best estimates as to its likely continuation and what measures or contingency planning it is taking to mitigate and or terminate the Event of Force Majeure.

28.5 Burden of proof:

In the event that the Parties are unable in good faith to agree that a Force Majeure event has occurred to an affected party, the parties shall resolve their dispute in accordance with the provisions of this Contract. The burden of proof as to whether or not a force majeure event has occurred shall be upon the party claiming that the force majeure event has occurred and that it is the affected party.

28.6 Terminations for certain events of force majeure:

If any obligation of any Party under the Contract is or is reasonably expected to be delayed or prevented by a Force Majeure event for a continuous period of more than 1 (one) month during the Term of the Contract the Contract shall be terminated at the discretion of the Company and



neither Party shall be liable to the other for any consequences arising on account of such termination.

29. SECRECY CLAUSE:

The technical information, drawing and other related documents forming part of work order and the information obtained during the course of investigation under this work order shall be the Company's executive property and shall not be used for any other purpose except for the execution of the work order. The technical information drawing, records and other document shall not be copied, transferred, or divulged and/ or disclosed to third party in full/part, not misused in any form whatsoever except to the extent for the execution of this work order.

These technical information, drawing and other related documents shall be returned to the Company with all approved copies and duplicates including drawing/plans as are prepared by the Contractor during the executions of this work order, if any, immediately after they have been used for agreed purpose.

In the event of any breach of this provision, the contractor shall indemnify the Company against any loss, cost or damage or claim by any party in respect of such breach.

30. TERMINATION:

The Supplier hereby undertakes to fully comply and conform to the terms and conditions of this Order. In the event of failure to do so, Purchaser shall have the right to terminate the assignment and claim damages. The upper limit for the damages will be the value of equivalent material / services, which are available from Third parties.

In case of unfinished/incomplete supplies, due to reasons not attributable to the Purchaser, the Purchaser reserves the right to complete the supply at the Supplier's risk & cost, by engaging any third party.

Should unforeseen conditions arise and the Purchaser deems it necessary, to suspend indefinitely or abandon the supplies, the purchase order may be terminated by Purchaser after having given 10 days notice in writing. In the event of such termination, the Supplier shall be entitled to be paid the amount due for the supplies rendered and/or expenses incurred up to the date of such termination. Any such compensation being claimed shall be substantiated by the Supplier. The upper limit for the compensation being claimed shall be the value of the Purchase order.

31. QUALITY:

Contractor shall ensure that strict quality is maintained and execution of works under this Work Order and Works are executed in conformity with the Specification.

All tools, tackles, instruments and other equipments used in the execution of the Works shall be duly calibrated as required and Contractor shall maintain proper records of such tools, tackles, instruments and / or equipment.



32. ACCEPTANCE

Acceptance of this work order implies and includes acceptance of all terms and conditions enumerated in this work order in the technical specification and drawings made available to you consisting of general conditions, detailed scope of work, detailed technical specification & detailed equipment, drawing. Complete scope of work and the Contractor's and Company's contractual obligation are strictly limited to the terms set out in the work order. No amendments to the concluded work order shall be binding unless agreed to in writing for such amendment by both the parties.

However, during the course of the execution of the work order, if at any time the Company's representative observe and form an opinion that the work under the work order is not being performed in accordance with the terms of this work order, the company reserves its right to cancel this work order forthwith without assigning any reason and the Company will recover all damages including losses occurred due to loss of time from the Contractor.

We request you to please sign the duplicate copy of this work order as a token of your acceptance and return to us.

SECTION VIII VENDOR CODE OF CONDUCT

Purchaser is committed to conducting its business in an ethical, legal and socially responsible manner. To encourage compliance with all legal requirements and ethical business practices, Purchaser has established this Vendor Code of Conduct (the "Code") for Purchaser's Vendors. For the purposes of this document, "Vendor" means any company, corporation or other entity that sells, or seeks to sell goods or services, to Purchaser, including the Vendor's employees, agents and other representatives. Fundamental to adopting the Code is the understanding that a business, in all of its activities, must operate in full compliance with the laws, rules and regulations of the countries in which it operates. This Code encourages Vendors to go beyond legal compliance, drawing upon internationally recognized standards, in order to advance social and environmental responsibility.

I. Labour and Human Rights

Vendors must uphold the human rights of workers, and treat them with dignity and respect as understood by the international community.

 Fair Treatment - Vendors must be committed to a workplace free of harassment. Vendors shall not threaten workers with or subject them to harsh or inhumane treatment, including sexual harassment, sexual abuse, corporal



- punishment, mental coercion, physical coercion, verbal abuse or unreasonable restrictions on entering or exiting company provided facilities.
- Antidiscrimination Vendors shall not discriminate against any worker based on race, colour, age, gender, sexual orientation, ethnicity, disability, religion, political affiliation, union membership, national origin, or marital status in hiring and employment practices such as applications for employment, promotions, rewards, access to training, job assignments, wages, benefits, discipline, and termination. Vendors shall not require a pregnancy test or discriminate against pregnant workers except where required by applicable laws or regulations or prudent for workplace safety. In addition, Vendors shall not require workers or potential workers to undergo medical tests that could be used in a discriminatory way except where required by applicable law or regulation or prudent for workplace safety.
- Freely Chosen Employment Forced, bonded or indentured labour or involuntary prison labour is not to be used. All work will be voluntary, and workers should be free to leave upon reasonable notice. Workers shall not be required to hand over government-issued identification, passports or work permits as a condition of employment.
- Prevention of Under Age Labour Child labour is strictly prohibited. Vendors shall not employ children. The minimum age for employment or work shall be 15 years of age, the minimum age for employment in that country, or the age for completing compulsory education in that country, whichever is higher. This Code does not prohibit participation in legitimate workplace apprenticeship programs that are consistent with Article 6 of ILO Minimum Age Convention No. 138 or light work consistent with Article 7 of ILO Minimum Age Convention No. 138.
- Juvenile Labour Vendors may employ juveniles who are older than the
 applicable legal minimum age for employment but are younger than 18 years
 of age, provided they do not perform work likely to jeopardize their heath,
 safety, or morals, consistent with ILO Minimum Age Convention No. 138.
- Minimum Wages Compensation paid to workers shall comply with all
 applicable wage laws, including those relating to minimum wages, overtime
 hours and legally mandated benefits. Any disciplinary wage deductions are to
 conform to local law. The basis on which workers are being paid is to be
 clearly conveyed to them in a timely manner.



- Working Hours Studies of good manufacturing practices clearly link worker strain to reduced productivity, increased turnover and increased injury and illness. Work weeks are not to exceed the maximum set by local law. Further, a work week should not be more than 60 hours per week, including overtime, except in emergency or unusual situations. Workers should be allowed at least one day off per seven-day week.
- Freedom of Association Open communication and direct engagement between workers and management are the most effective ways to resolve workplace and compensation issues. Vendors are to respect the rights of workers to associate freely and to communicate openly with management regarding working conditions without fear of reprisal, intimidation or harassment. Workers' rights to join labour unions, seek representation and or join worker's councils in accordance with local laws should be acknowledged.
- II. Health and Safety Vendors must recognize that in addition to minimizing the incidence of work-related injury and illness, a safe and healthy work environment enhances the quality of products and services, consistency of production and worker retention and morale. Vendors must also recognize that ongoing worker input and education is essential to identifying and solving health and safety issues in the workplace.

The health and safety standards are:

- Occupational Injury and Illness Procedures and systems are to be in place
 to prevent, manage, track and report occupational injury and illness,
 including provisions to: a) encourage worker reporting; b) classify and
 record injury and illness cases; c) provide necessary medical treatment; d)
 investigate cases and implement corrective actions to eliminate their causes;
 and e) facilitate return of workers to work.
- Emergency Preparedness Emergency situations and events are to be identified and assessed, and• their impact minimized by implementing emergency plans and response procedures, including: emergency reporting, employee notification and evacuation procedures, worker training and drills, appropriate fire detection and suppression equipment, adequate exit facilities and recovery plans.
- Occupational Safety Worker exposure to potential safety hazards (e.g., electrical and other energy sources, fire, vehicles, and fall hazards) are to be



controlled through proper design, engineering and administrative controls, preventative maintenance and safe work procedures (including lockout/tagout), and ongoing safety training. Where hazards cannot be adequately controlled by these means, workers are to be provided with appropriate, well-maintained, personal protective equipment. Workers shall not be disciplined for raising safety concerns.

- Machine Safeguarding Production and other machinery is to be evaluated for safety hazards. Physical guards, interlocks and barriers are to be provided and properly maintained where machinery presents an injury hazard to workers.
- Industrial Hygiene Worker exposure to chemical, biological and physical
 agents is to be identified, evaluated, and controlled. Engineering or
 administrative controls must be used to control overexposures. When
 hazards cannot be adequately controlled by such means, worker health is to
 be protected by appropriate personal protective equipment programs.
- Sanitation, Food, and Housing Workers are to be provided with ready access to clean toilet facilities, potable water and sanitary food preparation, storage, and eating facilities. Worker dormitories provided by the Participant or a labour agent are to be maintained clean and safe, and provided with appropriate emergency egress, hot water for bathing and showering, and adequate heat and ventilation and reasonable personal space along with reasonable entry and exit privileges.
- Physically Demanding Work Worker exposure to the hazards of physically demanding tasks, including manual material handling and heavy or repetitive lifting, prolonged standing and highly repetitive or forceful assembly tasks is to be identified, evaluated and controlled.

III. Environmental

Vendors should recognize that environmental responsibility is integral to producing world class products. In manufacturing operations, adverse effects on the environment and natural resources are to be minimized while safeguarding the health and safety of the public.

The environmental standards are:

 Product Content Restrictions - Vendors are to adhere to applicable laws and regulations regarding prohibition or restriction of specific substances



including labeling laws and regulations for recycling and disposal. In addition, Vendors are to adhere to all environmental requirements specified by Purchaser.

- Chemical and Hazardous Materials -Chemical and other materials posing a
 hazard if released to the environment are to be identified and managed to
 ensure their safe handling, movement, storage, recycling or reuse and
 disposal.
- Air Emissions Air emissions of volatile organic chemicals, aerosols, corrosives, particulates, ozone depleting chemicals and combustion byproducts generated from operations are to be characterized, monitored, controlled and treated as required prior to discharge.
- Pollution Prevention and Resource Reduction -Waste of all types, including
 water and energy, are to be reduced or eliminated at the source or by
 practices such as modifying production, maintenance and facility processes,
 materials substitution, conservation, recycling and re-using materials.
- Wastewater and Solid Waste Wastewater and solid waste generated from operations, industrial processes and sanitation facilities are to be monitored, controlled and treated as required prior to discharge or disposal.
- Environmental Permits and Reporting All required environmental permits
 (e.g. discharge• monitoring) and registrations are to be obtained, maintained
 and kept current and their operational and reporting requirements are to be
 followed.

IV. Ethics

Vendors must be committed to the highest standards of ethical conduct when dealing with workers, Vendors, and customers.

- Corruption, Extortion, or Embezzlement Corruption, extortion, and embezzlement, in any form, are strictly prohibited. Vendors shall not engage in corruption, extortion or embezzlement in any form and violations of this prohibition may result in immediate termination as an Vendor and in legal action.
- Disclosure of Information Vendors must disclose information regarding its business activities, structure, financial situation, and performance in accordance with applicable laws and regulations and prevailing industry practices.



- No Improper Advantage Vendors shall not offer or accept bribes or other means of obtaining undue or improper advantage.
- Fair Business, Advertising, and Competition Vendors must uphold fair business standards in advertising, sales, and competition.
- Business Integrity The highest standards of integrity are to be expected in all business interactions. Participants shall prohibit any and all forms of corruption, extortion and embezzlement. Monitoring and enforcement procedures shall be implemented to ensure conformance.
- Community Engagement Vendors are encouraged to engage the community
 to help foster social and economic development and to contribute to the
 sustainability of the communities in which they operate.
- Protection of Intellectual Property Vendors must respect intellectual property rights; safeguard customer information; and transfer of technology and know-how must be done in a manner that protects intellectual property rights.

V. Management System

Vendors shall adopt or establish a management system whose scope is related to the content of this Code. The management system shall be designed to ensure (a) compliance with applicable laws, regulations and customer requirements related to the Vendors' operations and products; (b) conformance with this Code; and (c) identification and mitigation of operational risks related to this Code. It should also facilitate continual improvement.

The management system should contain the following elements:

- Company Commitment Corporate social and environmental responsibility statements affirming Vendor's commitment to compliance and continual improvement.
- Management Accountability and Responsibility Clearly identified company representative[s] responsible for ensuring implementation and periodic review of the status of the management systems.
- Legal and Customer Requirements Identification, monitoring and understanding of applicable laws, regulations and customer requirements.
- Risk Assessment and Risk Management Process to identify the environmental, health and safety and labour practice risks associated with Vendor's operations. Determination of the relative significance for each risk



- and implementation of appropriate procedural and physical controls to ensure regulatory compliance to control the identified risks.
- Performance Objectives with Implementation Plan and Measures Areas to be included in a risk assessment for health and safety are warehouse and storage facilities, plant/facilities support equipment, laboratories and test areas, sanitation facilities (bathrooms), kitchen/cafeteria and worker housing /dormitories. Written standards, performance objectives, targets and implementation plans including a periodic assessment of Vendor's performance against those objectives.
- Training Programs for training managers and workers to implement Vendor's policies, procedures and improvement objectives.
- Communication Process for communicating clear and accurate information about Vendor's performance, practices and expectations to workers, Vendors and customers.
- Worker Feedback and Participation Ongoing processes to assess employees' understanding of and obtain feedback on practices and conditions covered by this Code and to foster continuous improvement.
- Audits and Assessments Periodic self-evaluations to ensure conformity to legal and regulatory requirements, the content of the Code and customer contractual requirements related to social and environmental responsibility.
- Corrective Action Process Process for timely correction of deficiencies identified by internal or external assessments, inspections, investigations and reviews.
- Documentation and Records Creation of documents and records to ensure regulatory compliance• and conformity to company requirements along with appropriate confidentiality to protect privacy.

The Code is modelled on and contains language from the Recognized standards such as International Labour Organization Standards (ILO), Universal Declaration of Human Rights (UDHR), United Nations Convention against Corruption, and the Ethical Trading Initiative (ETI) were used as references in preparing this Code and may be useful sources of additional information.



Annexure - I

The Contractor must submit the following to Engineer-In-Charge before commencement of work:

- a) GST Nos.
- b) PF Code No. and all employees to have PF A/c No. under PF every Act, 1952.
- c) All employees to have a temporary or permanent ESI Card as per ESI Act.
- d) ESI Registration No.
- e) PAN No.
- f) Work Contract Tax/VAT Registration Number.
- g) Labor License under Contract Labor Act (R & A) Act 1970(All Engineer-in-charge responsible for execution of the job should obtain a copy of Labor License as per guidelines of HR department before start of the work by the contractor.)

The Contractor must follow:

- a) Third party Insurance Policy before start of work.
- b) To follow Minimum Wages Act prevailing in the state.
- c) Salary/ Wages to be distributed in presence of Company's representative not later than 7th of each month.
- d) To maintain Wage- cum Attendance Register.
- e) To maintain First Aid Box at Site.
- f) Latest P.F. and E.S.I. challans pertaining to the period in which work was undertaken along with a certificate mentioning that P.F. and E.S.I. applicable to all the employees has been deducted and deposited with the Authorities within the time limits specified under the respective Acts.
- g) Workman Compensation Policy. (If applicable)
- h) Labor license before start of work. (If applicable)



Appendix- I COMMERCIAL TERMS AND CONDITIONS – SUPPLY

<u>C</u>	<u>OMINIERCIA</u>	<u>L TERMS AND CONDITIONS – SUPPLY</u>	
Sl No	Item Description	AS PER BRPL	BIDDER'S CONFIRMATION
1	Validity	120 days from the due date of submission or amended due date of submission	
2	Price basis	a) Firm, FOR Delhi store basis. Prices shall be inclusive of GST, freight up to Delhi stores.b) Unloading at stores - in vendor's scopec) Transit insurance in BRPL scope	
3	Payment terms Completion	a) 70% prorata of supply value shall be payable supply of equipment and materials within 30 days against receipt of material at site and submission of following documents duly certified by BRPL Project-in-charge: i. Consignee copy of LR ii. Detailed invoice showing commodity description, qty, unit & total price, iii. Original certificate issued by BRPL confirming receipt of material at site & acceptance. iv. Dispatch clearance & inspection report issued by the inspection authority. v. Packing List, Test Reports vi. Guarantee Certificate. b) 30% prorata after Installtion, testing, Commissioning & Integration with SCADA of equipment of installation duly certified by BRPL Project-in-charge and Handing Over of the entire Installation and submission of BG of 10% of contract value valid up to Defect Liability period plus 3 months towards Claim period. Erection, Testing, Installation and Commissioning & Integration with SCADA of equipment of installation duly certified by BRPL Project-in-charge. Commissioning of Testing & Commissioning of	
4	time Defect	materials: 10 weeks from date of LOI/ PO	
5	Liability period	60 months from the date of handing over of entire Installation.	



6	Liquidated damages	1% of basic price for every week delay subject to maximum of 10% of total PO/WO value of undelivered units/ remaining work.	
7	Performance Bank Guarantee	Contractor shall submit the performance bank guarantee equivalent to the 10% of the contract value at the time of claiming the last payment, with the validity of the bank guarantee till Defect Liability Period plus 3 months.	

APPENDIX II

BID FORM

To

Head of Department Contracts & Material Deptt. BSES Rajdhani Power Ltd New Delhi 110019

Sir.

1	We	understand	that	BRPL	is	desirous	of	execution	of
								(Na
me o	f work)								

- Having examined the Bidding Documents for the above named works, we the undersigned, offer to deliver the goods in full conformity with the Terms and Conditions and technical specifications for the sum indicated in Price Bid or such other sums as may be determined in accordance with the terms and conditions of the contract .The above amounts are in accordance with the Price Schedules attached herewith and are made part of this bid.
- If our Bid is accepted, we under take to deliver the entire goods as) as per delivery schedule mentioned in Section IV from the date of award of purchase order/letter of intent.
- If our Bid is accepted, we will furnish a performance bank guarantee for an amount of 10% (Ten)percent of the total contract value for due performance of the Contract in accordance with the Terms and Conditions.
- 5 We agree to abide by this Bid for a period of 120 days from the due date of bid submission & subsequent corrigendum/amendment/extension of due date of submission. It shall remain binding upon us and may be accepted at any time before the expiration of that period.
- 6 We declare that we have studied the provision of Indian Laws for supply of equipments/materials and the prices have been quoted accordingly.
- 7 Unless and until Letter of Intent is issued, this Bid, together with your written acceptance there of, shall constitute a binding contract between us.
- 8 We understand that you are not bound to accept the lowest, or any bid you may receive.
- 9 There is provision for Resolution of Disputes under this Contract, in accordance with the Laws and Jurisdiction of Contract.

Dated this da	ıy of	· · · · · · · · · · · · · · · · · · ·	20)	
---------------	-------	---------------------------------------	----	---	--



Signature	In the capacity of	
		duly authorized to sign for
and on behalf of		
(IN RI OCK CAPITALS)		

Appendix III

ACCEPTANCE FORM FOR PARTICIPATION IN REVERSE AUCTION EVENT

(To be signed & stamped by the bidder along-with bid)

BSES Rajdhani Power Ltd (BRPL) intends to use reverse auction through SAP-SRM tool as an integral part of entire tendering process. All techno-commercially qualified bidders shall participate in the reverse auction.

The following terms and conditions are deemed as accepted by the bidder on participation in the bid:-

- 1. In case of bidding through Internet medium, bidders are advised to ensure availability of all associated infrastructure as required to participate in the reverse auction event. Inability to bid due to telephone glitch, internet response issues, software & hardware hangs/failures, power failures or any other reason shall not be the responsibility of BRPL.
- 2. In case bidder fails to participate in the reverse auction event due to any reason whatsoever, it shall be presumed that the bidder has no further discounts to offer and the initial bid submitted by them as a part of tender shall be considered as bidder's Final No Regret offer. Any off-line price bids received from a bidder in lieu of non-participation in the reverse auction event shall be rejected by BRPL.
- 3. The bidder is advised to understand the auto bid process t safeguard themselves against any possibility of non-participation in the reverse auction event.
- 4. The bidder shall be prepared with competitive price quotes during the day of reverse auction event.
- 5. The prices quoted by bidder in reverse auction event shall be on FOR Landed cost BRPL Store/site basis inclusive of all relevant taxes, duties, levies, transportation charges etc.
- 6. The prices submitted by the bidder during reverse auction event shall be binding on the Bidder.
- 7. The bidder agrees to non-disclosure of trade information regarding bid details e.g. purchase, Identity, bid process/technology, bid documentation etc.
- 8. BRPL will make every effort to make the bid process transparent. However award decision of BRPL will be final and binding on the bidder.
- 9. The prices submitted during reverse auction event shall be binding on the bidder.
- 10. No request for Time extension of the reverse auction event shall be considered by BRPL.



- 11. BRPL shall provide the user id and password to the authorized representative of the bidder. Authorization letter in lieu of the same shall be submitted along with the signed and stamped acceptance form.
- 12. The original price bids of the bidders shall be reduced on pro-rata basis against each line item based on the final all inclusive prices offered during conclusion of the reverse auction event for arriving at contract amount

APPENDIX IV

FORMAT FOR EMD BANK GUARANTEE

(To be issued in a Non Judicial Stamp Paper of Rs.50/-purchased in the name of the bank)

Whereas [name of the Bidder] (herein after called the "Bidder") has submitted its bid dated [date of submission of bid] for the supply of [name and/or description of the goods] (here after called the "Bid").

0 1 1 '4 4		1 C4 '1D 1 41'	1 C	20
Sealed with the	e Common Sea	l of the said Bank this	day of	20

TH E CONDITIONS of this obligation are:

- 1 If the Bidder withdraws its Bid during the period of bid validity specified by the Bidder on the Bid Form; or
- 2. If the Bidder, having been notified of the acceptance of its Bid by the Purchaser during the period of bid validity:
 - (a) Fails or refuses to execute the Contract Form, if required; or
 - (b) Fails or refuses to furnish the performance security, In accordance with the Instructions to Bidders/ Terms and Conditions;

We undertake to pay to the Purchaser up to the above amount upon receipt of its first written demand, without the Purchaser having to substantiate its demand, provided that is its demand the purchaser will note that amount claimed by it is due to it, owing to the occurrence of one or both of the two condition(s), specifying the occurred condition or condition(s).

This guarantee will remain in force up to and including One Hundred Twenty(120) days after the due date of submission bid, and any demand in respect thereof should reach the Bank not later than the above date.

(Stamp & signature of the bank)

Signature of the witness



APPENDIX - V

LITIGATION HISTORY

Year	Name of client	Details of contract & date	Cause of Litigation/ arbitration and dispute	Disputed amount

APPENDIX - VI CURRENT CONTRACT COMMITMENTS/ WORK IN PROGRESS

Year	Name of client	Details of contract & date	Value of outstanding work	Estimated completion date

APPENDIX - VII

FINANCIAL DATA

(Duly Certified by Chartered Accountant)

	FY 18-19	FY 17-18	FY 16-17
Total assets			
Current assets			
Total Liability			
Current Liability			
Profit before taxes			
Profit after taxes			
Sales Turnover			

APPENDIX VIII

CHECK LIST

SI No Description	Compliance
----------------------	------------



1	INDEX	YES/NO
2	COVERING LETTER	YES/NO
3	BID FORM (UNPRICED) DULY SIGNED	YES/NO
4	BILL OF MATERIAL (UNPRICED)	YES/NO
5	DOCUMENTS IN SUPPORT OF QUALIFICATION CRITERIA	YES/NO
6	TECHNICAL BID	YES/NO
7	ACCEPTANCE TO COMMERCIAL TERMS AND CONDITIONS	YES/NO
8	FINANCIAL BID (IN SEALED ENVELOPE)	YES/NO
9	EMD IN PRESCRIBED FORMAT	YES/NO
10	DEMAND DRAFT OF RS 1000/- DRAWN IN FAVOUR OF BSES RAJDHANI POWER LTD	YES/NO
11	POWER OF ATTORNEY/AUTHORISATION LETTER FOR SIGNING THE BID	YES/NO
12	FINANCIAL DATA IN TABULAR FORMAT	YES/NO
13	LIST OF CURRENT COMMITMENTS/ WORK IN PROGRESS	YES/NO
14	BANK SOLVENCY CERTIFICATE	YES/NO
15	NO LITIGATION CERTIFICATE	YES/NO



Bank Guarantee No.

Place:

APPENDIX-I FORMAT FOR PERFORMANCE BANK GUARANTEE-ETC

(TO BE ISSUED ON RS 100/- STAMP PAPER)

Date:
To BSES Rajdhani Power Limited
Whereas BSES RAJDHANI POWER LTD (hereinafter referred to as the "Purchaser", which expression shall unless repugnant to the context or meaning thereof include its successors, administrators and assigns) has awarded to M/s with its Registered/ Head Office at
(hereinafter referred to as the "Supplier" which expression shall unless repugnant to the context or meaning thereof, include its successors administrators, executors and assigns), a contract no. dated (the Contract);
And whereas the value of the Contract is Rs. (The Contract Value).
And whereas it is a condition of the Contract that the Supplier shall provide a Performance Bank Guarantee for the due and faithful performance of the entire Contract for a sum equivalent to - % of the Contract Value to the Purchaser on or before
And whereas the Bank under instructions from the Supplier has agreed to guarantee dIe due performance of the Contract. Now it is agreed as follows:
1. we (Name of the Bank) having its Head Office at (hereinafter referred to as the Bank, which expression shall unless repugnant to the context or meaning thereof, include its successors, administrators, executors and assigns) 5hall indemnify and keep indemnified the Purchaser for, and guarantee and undertake to pay to the Purchaser immediately on written demand, a sum equivalent to % of the Contract Value as aforesaid at any time upto (day/month/year) without any demur, reservation, contest, recourse or protest and/or without any reference to the Supplier, against all losses, damages, costs and expenses that may be caused to or suffered by the Purchaser by reason of any default on the pall of the Supplier in performing and observing any and allthe terms and conditions of the Contract or breach on the part if the Supplier of terms or conditions of the Contract.

The demand shall consist only of an original letter issued by Purchaser stating that the

Supplier has failed to fulfill its obligations under the Contract. Such demand made by the Purchaser on the Bank shall be conclusive and binding notwithstanding any difference or dispute



between the Purchaser and the Supplier or any difference or dispute pending before any Court, Tribunal, Arbitrator or any other authority.

- 3. The Bank undertakes not to revoke this guarantee during its currency without previous written consent of the Purchaser and further agrees that the guarantee herein contained shall continue to be enforceable during the period that would be taken for satisfactory performance and fulfillment in all respects of the Contract or in the event of any dispute between the Purchaser and Supplier until the dispute is settled (provided that d1e claim! demand under this guarantee is lodged /referred during the currency of this guarantee) or till the Purchaser discharges this guarantee whichever is earlier.
- 4. The Purchaser shall have the fullest liberty without affecting in any way the liability of the Bank under this guarantee from time to time to extend the time for performance of the Contract by the Supplier. The Purchaser shall have the fullest liberty, without affecting the liability of the Bank under this guarantee, to postpone from time to time the exercise of any powers vested in them or of any right which they might have against the Supplier, and to exercise the same at any time in any manner, and either to enforce or to forbear to enforce any covenants, contained or implied, in the Contract. or any other course or remedy or security available to the Purchaser. The Bank shall not be released of its obligations under these presents by any exercise by the Purchaser of its liberty with reference: to the matters aforesaid or any of them or by reason of any other act or forbearance or other acts of omission or commission on the part of the Purchaser or any other indulgence shown by the Purchaser of by any other matter or thing whatsoever which under law would, but for this provision, have the effect of relieving the Bank.
- 5. The Bank agrees that the Purchaser and its option shall be entitled to enforce this guarantee against the Bank as a principal debtor, in the first instance without proceeding against the Supplier and notwithstanding any security or other guarantee that the Purchaser may hive in relation to the Supplier's liabilities.
- 6. Notwithstanding anything contained hereinabove the liability of the Bank under this guarantee is restricted to a sum equivalent to % of the Contract Value ie. Rs.(Rupees) and it shall remain in force upto and including .Unless a demand to enforce a claim under this guarantee is made against the Bank within 3 months from the the above date of expiry i.e. up to all the rights of the Purchaser under the said guarantee shall be forfeited and the Bank shall be released and discharged from all liabilities thereafter.
- 7. This Performance Bank Guarantee shall be governed by the laws of India.

day of	20 at		
1.		For	Bank
2.		Signature Name	Power of Attorney No.
Banker's Seal		Name	Power of Attorney No:

Dated this Witness



ANNEXURE -I-ETC

The Contractor must submit the following to Engineer-In-Charge before commencement of work:


- a) Labor License under Contract Labor Act (R & A) Act 1970(All Engineer-in-charge responsible for execution of the job should obtain a copy of Labor License as per guidelines of HR department before start of the work by the contractor.)
- b) PF Code No. and all employees to have PF A/c No. under PF every Act, 1952.
- c) All employees to have a temporary or permanent ESI Card as per ESI Act.
- d) ESI Registration No.
- e) PAN No.
- f) Work Contract Tax/VAT Registration Number.

The Contractor must follow:

- a) Third party Insurance Policy before start of work.
- b) To follow Minimum Wages Act prevailing in the state.
- c) Salary/ Wages to be distributed in presence of Company's representative not later than 7th of each month.
- d) To maintain Wage- cum Attendance Register.
- e) To maintain First Aid Box at Site.
- f) Latest P.F. and E.S.I. challans pertaining to the period in which work was undertaken along with a certificate mentioning that P.F. and E.S.I. applicable to all the employees has been deducted and deposited with the Authorities within the time limits specified under the respective Acts.
- g) Workman Compensation Policy. (If applicable)
- h) Labor license before start of work. (If applicable)




TECHNICAL SPECIFICATION (Page 1- 29 as below)



TECHNICAL SPECIFICATION FOR

SCADA REVAMP WORK & AUTOMATION (15 Sub-Station)

Prepared by	K A SENTIL KUMARAN	KA Serribula	Javed • Ahmed	daved	Rev: 03
Reviewed By	SANJAY BHATNAGR	Pohya.	Abhinav Srivastava	John .	
Approved By	Salil Saxena	Darul	K. Sheshadri	Jece 29/01/2	Date: 27-01-



1.0 INTENT OF SPECIFICATION:

This Specification is intended to cover the design and supply of SCADA RTU Panels, Processors, IO modules, Switches, Cables, Converters & Other accessories for revamping the existing RTU panels (ABB Make) at **15 Sub-Station** of BRPL distribution area on turnkey basis. Execution of the work related to interface of all electrical equipment through Hardware from the existing Marshelling Panel & Numerical Relay integration with RTU panel complete with all materials and accessories for trouble free operations. In the event of any discrepancy with the listed documents, the stipulation of this specification shall govern.

2.0 SCOPE OF WORK

The Scope of Work majorly classified into following three sections:

- A. Design, Manufature, Assembly, Supply, Delivery, ETC of SCADA/RTU Hardware, accessories & Relevant Services for Replacement of old panels. Details attached in Para 3.1.
- B. Supply of IEC-61850 Compaitable Switches for IED Integration Works. Details attached in Para 3.2.
- C. Supply of Adaptation materials & Services for Integration of IED's/RTU Panels. Details attached in Para 3.3.
 - a. Dismantlling of existing RTU panels and Cables.
 - b. Transportation of Scrap Material from Sites to Scrap Store of BRPL (within Delhi).

The scope of work under this category would include:

- a) Design,Manufature,Assembly,Supply,Delivery,ETC of SCADA materials RTU Processor (Basic License - IEC 870-5-101,103,104, Modbus, IEC 61850-8-1, IEC -104 Master, IEC 104 Slave + PLC License) along with IO Modules, Other accessories such as Communication Rack, Power Supply Modules, Converters for DC to DC & Other FO Converters, Cables, Connectors if any shall be in SCADA vendor's scope of supply.
- b) Installation, Testing & Commissioning of SCADA equipments (New Supplied Hardware) with Control Center via IEC-104 Protocol.
- c) Integration, Database development & Testing of SCADA Front end equipments (Sub Station level equipments integration over IEC-103, Modbus & IEC-61850 Protocol) with RTU.
- d) Extraction of ICD/SCD files from IED and further integration with RTU over IEC-61850/IEC103 Protocols at site with Supplied Hardware.
- e) Supply of Necessary RTU Till Tool with Licenses & Softwares if any (Ex:IET600) required for ICD/SCD file configuration in RTU.
- f) Laying and Termination of Un-Armored RS485 Communication cables (Ethernet, RS 485 cables) between grid devices (Numerical Relay & MFM) thru metal conduit/GI pipe with proper tagging, and dressing upto RTU panel. Supply of White Sleeve PVC ferrule, tagging, lugs shall be scope of vendor's supply.
- g) Laying and Termination of Armored RS485 Communication cables (Ethernet, RS 485 cables) between grid devices (Numerical Relay & MFM) to RTU with proper tagging, and



dressing upto RTU panel. Supply of Suitable Glands, White Sleeve PVC ferrule, tagging, lugs shall be scope of vendor's supply.

- Supply, laying and termination of 19 Core Flexible Control cables (0.75/1 Sqmm) between Existing Marshaling Panel to RTU IO Modules with ferruling, tagging for SCADA Hardwired Signals.
- i) Installation of cable trays with accessories as required for the cabling work.
- j) Preparation of cable schedule from M.P to RTU Connections, Wiring diagrams and Interconnection as built drawings.
- k) Laying and termination of Armored CAT-6 cable with proper tagging, Glanding, RJ45 Crimping and dressing upto RTU/swich panel for Relay integration. Supply of suitable glands, ferrule, tags, RJ45 Jacks with cover shall be scope of vendor's supply.
- Dismantling of Old RTU Panels, Cables (19 Core between RTU to M.P) & Glands removal in the existing RTU panel.
- m) Supply , laying , termination and tagging of 2 core , 2.5Sqmm Cable with Petty Materials such as connectors, Suitable rating MCB, Lugs, Jacks, White Sleeves, Ferrules , Glands etc... for RTU/Switch Supply.
- n) Supply & Installation of 24 Port Wall Mounted Ethernet Switch Panels.
- Cable glanding and termination with lugs and Ferrules in CRP,RTU & RTU Marshalling panels. Supply of necessary Lugs & White Sleeve Ferrules comes under Vendor scope for all cable terminations.
- p) Location: Paschim Puri, G2 Papankalan, Mukherjee Park, Sagarpur, Udyog Nagar, Mayapuri, Nangloi water works, East of Kailash, Defence Colony, Vasant Kunj-D Block, Kilokari, Batra, Tughlakabad, Okhla Phase-1, IIT.
- q) Miscelleneous:
 - Transporatation of Materials from BSES Store within Delhi to 15 Number Site Locations.
 - Civil Work limited to RTU Panel Fixing, Cable Tray Works within Control Room.
 - Panel Resealing activity At M.Panel & RTU Panels.
 - All internal wiring between existing M.P to New RTU should be under SCADA vendor's scope.
 - Factory Acceptance Test arrangements for BSES team for 2 Persons for 3 days.
 Travel, Boarding, accommodation and local conveyance etc.. shall be under SCADA Vendor's Scope.
 - Arrangements for Factory training for BSES team (6 Persons for 3 days) at factory including Travel, Boarding, accommodation and local conveyance etc.. shall be under SCADA Vendor's Scope.
 - Dismantalling of old RTU and Cables
 - Transportation of Scrap from site to BRPL store/New Materials from store to site within Delhi.

2.1 Cables

The following types of cables / wirings will be required for extending signals and commands. Tagging is mandatory for all types of cables. Heat shrinking ferrule sleeves with printed ferrules to be used for identifying cables & Signals:

- 2CX2.5 mm2, Multi-stranded flexible copper wire, FRLS 1.1KV HRPVC for AC & DC Supply & 1.5 mm2 multi strand cables for other internal wiring for RTU. cables for external AC / DC Power Supply.
- 19Cx0.75/1 mm2 Flexible Control cables for Inter Panel Wirings for DI/DO/AI (Digital input/Output, Analog Input).
- 2P X 0.5 mm2 (Typically 22gauge Belden 8761) Screened Armored/Un-Armored PVC cable for Internal/external RS 485 connections.
- Red(P) and Black(N) color cable core to be used for AC and DC wiring.
- Fiber Optic Cables (GLASS&PLASTIC Types) & Ethernet cables (CAT6) with conduit pipe for internal connections and Armored Cables for external connections.

The supplied cable shall be as a latest IS, also refer control cable specification.

Cable Gland

Single Compression cable glands (Brass for Control/RS485/CAT-6 Cables) of different sizes for cable entry into the RTU & Switch Panels

Cable Trays and NS cable Support

Perforated / ladder type (galvanized Iron) with cover for laying the cables.

2.2 Surge Protection Devices for Serial Port Protections in RTU


For the protection of RTU Serial Ports against Surges and electrical leakages, it is necessary to Supply and install the Surge Protection Devices in RTU and placed in between RTU & MFM/IED Serial loops.

2.3 Remote Terminal Units

New RTU along with IO modules as per para 3.1 to be supplied for extending the Signals from the grid to the Main & Backup Control Centre via IEC – 60870 – 104 Protocol - Refer Para 3.0 for detail Scope Of Supply of RTU Hardware against 15 Locations.

All associated equipments and Supply of accessories including Software & Operating tool / multiple user licenses for RTU, MCBs for DC and AC Supply, DC to DC Converter (in case station battery voltage level is 220 volts DC), etc. should be in Vendor's scope

Hardware & software integration of RTUs with other equipments viz. Battery Chargers, Multi Function Meters, Fire Fighting Systems, Signals, Transformer relays (for OTI, WTI, TPI, AVR, etc.), Numerical Relays, etc. should be in Vendor's scope.



Hot redundancy is required for Main Processor cards, rack/board for MCC & BCC Communications. Each main processor must have two Ethernet ports dedicated for communication with SCADA servers over IEC 60870-104 protocol. First card will be live and 2nd card will be hot standby. Communication switchover between either cards in case of failure. Main Processor cards along with Rack for MCC communication should be separate from the IO cards.

Data Base File must be downloadable and Uploadable from RTU, CPU and Gateway.

Approved RTU makes – ABB, Siemens (AK3) & Schneider (SAITEL DP). Bidders who are OEM of RTU and Numerical Relays are only acceptable.

Note: The System shall be approved if they are agree to fulfill the following terms & Conditions,

- 5 Year replacement warranty is applicable for all OEM for Electronic cards & Gateway Units...If any hardware (or) Software fails during this period will be rectified by OEM. All the related services pertaiting to RTU/Gateway/BCU should be handled by OEM (this included unlimited site visit) during the defect liability period (5 years) shall be in scope of Vendors
- Warranty period should be started after handovering the system to BSES.

RTU, Data Concentrator Unit Features & Performance capabilities

2.3.1 RTU,DCU Size and Expandability

20% Spare: Provision for 20 % Terminal Blocks as a Spare should be made available for future requirement.

Software Capacity - The RTU software and database generation should be sized to accommodate for additional 50% of the basic I/O count without requiring software or database regeneration or License.

- 2.3.2 Remote database, downloading of RTU from master station/SCADA control center.
- 2.3.3 RTU shall have the capability of automatic start-up and initialization following restoration of power after an outage without the need for manual intervention. All restarts shall be reported to the connected master stations.
- 2.3.4 Act as a data concentrator on IEC60870-5-101/104/MODBUS/IEC 61850 protocols and Support for IEC 60870-5-103, IEC 60870-5-101, IEC 61850, MODBUS TCP IP and RS485 Modbus RTU protocols & ability to act as a gateway for Numerical relays.
- 2.3.5 **Security**: As the SCADA system will use public domain, such LAN/VSAT/GPRS/CDMA etc. Therefore it is mandatory to guard the data/ equipment from intrusion/damage/breach of security & shall have SSL/VPN based security.
- 2.3.6 Internal battery backup to hold data in SOE buffer memory & also maintaining the time & date.

- 2.3.7 RTU must have the capability of time synchronization with a GPS receiver and the GPS at the control room will be used for this synchronization purpose. In case of failure of the GPS receiver, the RTUs time synchronization should be through the Master's SCADA clock.
- 2.3.8 **GPS** for Time Synchronization The RTU must have inbuilt (or) external GPS with antenna & internal real time clock to synchronize the IEDs connected to it over their respective protocol. **GPS** must have dual redundant LAN port for time synchronizations.
- 2.3.9 Main Processor(CPU in RTU & Gateway) HOT Retundancy for MCC & BCC communication: Main processor (DCU) /RTU should have adequate capacity for data handling / processing and main processor/CPU must have required number of communication ports for simultaneous communication with Master Stations (MCC & BCC), /MFTs and RTU configuration & maintenance tool. RTU main processor and Gateway must have HOT redundancy features for control center communications.
- 2.3.10 Hot Standby/Dual Power Supply Unit & Redundancy in power source for RTU and BCU/BCPU Possibility to increase the RTU,BCU main rack availability by having a second power supply card in case the first one fails , if any one Power supply card fails the other one should keep the system continuous live.
- 2.3.11 CPU/RTU Soft Configuration Future (Communicate to multiple master stations simultaneously on IEC60870-5-104.) RTU/DAU must have multiple location (minimum 5 Locations) data transmission facility VAZ Master Control Centre, Backup Control Centre, etc.
- 2.3.12 Protection Devices for RTU,BCPU All modules (all Digital, Analog Input modules) and ports (Serial and Ethernet ports) must have in-built or external surge protection devices and optical isolation
- 2.3.13 Diagnostic Software & Multi user tool/License for RTU/(Numerical Relay) BCU -

Diagnostic Software tool with licensed version shall be provided to continuously monitor the operation of the RTU and report RTU hardware errors to the connected master stations. The software shall check for memory, processor, and input/output ports errors and failures of other functional areas defined in the specification of the RTU. If any system tries to connect to RTU for download/Upload files, itshould be stored as a log in RTU.

2.3.14 RTU Panels

At least 50% of the space inside each enclosure shall be unused (spare) space that shall be reserved for future use. The Contractor shall provide required panels conforming to IEC 529 for housing the RTU modules/racks, relays etc and other required hardware. The panels shall meet the following requirements:-

- Shall be free standing, floor mounted and height shall not exceed 2200 mm.
- RTU Panel should have air conditioner and should be mounted on side wall of RTU panel with temperature/humidity control facility. FAN with Filters shall be considered for for back up cooling.
- All doors and removable panels shall be fitted with long life rubber beading.

- All non load bearing panels/doors, top and bottom portion, rear cover shall be fabricated from minimum 2.0 mm thickness steel sheet and all load bearing panels, frames, top & bottom panels shall be fabricated from minimum 3.0 mm thickness steel sheet.
- Shall have maintenance access to the hardware and wiring through lockable full height doors.
- Shall have the provisions for bottom cable entry.
- All panels shall be supplied with 230V AC, 50 Hz, single-phase switch and 15/5A duplex socket arrangement for the maintenance.
- All panels shall be provided with an internal maintenance lamp & It is powered through DC Source, space heaters and gaskets.
- All panels shall be indoor, dust-proof with rodent protection, and meet IP54 class of Ingress protection.
- There shall be no sharp corners or edges. All edges shall be rounded to prevent injury.
- Document Holder shall be provided inside the cabinet to keep test report, drawing, maintenance register etc.
- All materials used in the enclosures including cable insulation or sheathing, wire troughs, terminal blocks, and enclosure trims shall be made of flame retardant material and shall not produce toxic gases under fire conditions.

2.3.14 RTU Grounding

The safety ground shall be isolated from the signal ground and shall be connected to the ground network. Safety ground inside the panel shall be a copper bus bar (6Sqmm). The contractor shall connect the panel's safety ground to the grid grounding network.

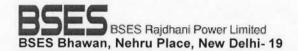
2.4 Ethernet /Fiber Switch

The Ethernet/Fiber optic switches Should be a managed switch and are intended to be installed in the control room and shall be complaint to IEC-61850 electrical substation networks and IEEE 1613 standards. Provisions for additional feeders on the Ring Configuration should be provided on the same switch.

Laying of Ethernet/Fiber cables for relay/BCU port to the RTU via switch through conduit pipe and integration with an RTU shall be in Vendor's Scope.

Switch, Standard Features

Switch design should withstand for power substation automation applications that operate in extremely harsh environments (High and medium voltage S/Stn environments) and it also withstands vibration, electrical surges, fast transients, electrostatic discharge, and extreme temperatures and humidity.



Switch features and configuration should be easy to user interface and it must directly integrate with any other IEC-61850 devices. Shall be managed type and have KEMA certifications for IEC 61850.

The FO switch shall support Multimode fiber and single mode fiber (2 Port Single Mode and 2 Port Multimode) in 10/100Mbps ports on an SFP (simple form factor pluggable), for ease of functionality and maintenance.

Hot Standby/Dual PSU & Redundancy in power source - Possibility to increase the switch availability by having a second power source in case the first one fails & should be available with 48VDC. Each PSU should be connected with a different power source, if any one power source or Power supply card fails then other one should keep the switch continuous operation.

Link Failure contact alarm - Failure contact alarm shall be achieved by hardware contact that is activated when a link problem occurs.

Logs and alarms with Time Stamp - Statistics about link status alarms are to be stored with the accurate timestamp duly tracing all events.

Advanced security features - The FO switches shall support different user levels with different passwords, including the facility to work with different VLANs, following the 802.1Q standard, port security based on MAC addresses, possibility to disable unused ports, authentication protocols shall be provided.

High Speed Implementation of RSTP protocol - The FO switches shall support STP and RSTP protocols, and shall facilitate for recovery and the fault recovery times shall be within 5 -10msec per switch, always fulfilling the RST protocol.

Time Synchronization to RTU/Server and Connected IED/BCU - The FO switch shall have an internal clock and shall be synchronized from a network SNTP/NTP server, so all time stamped events shall be with a reliable time reference.

Tools with License - Diagnostics tool, other necessary tools with a multi user license to be provided along with the switch.

Mounting Options – 8Port Switch should be DIN Rail Mountable & 24 Port Switch shall be Wall/Rack Mountable.

Local USB port for emergency boot is Mandatory.


Network based distributed security by having a firewall on each port of the switch for all the standard Industrial protocol like IEC-61850 should be available.

The FO switch shall have the facility of Port mirroring and the user shall configure one port to replicate traffic flows of different ports, so the system administrator can monitor the incoming, outgoing, or all kinds of traffic that is going through the ports under study.

ITU-T G.8032 support for Ethernet Ring redundancy, ensuring fast failure detection is desired.

They FO switches shall sustain the stringent levels in temperature range and electromagnetic immunity defined in the 61850-3, but also the advanced functional requirements defined for operation with other IEC-61850 devices. The Switch should be certified on IEC-61850, functional & Environmental specifications by KEMA.

The FO switches shall have advanced security features to be implemented to avoid unauthorized access to the system Such as RADIUS/TACACS & VPN gateway support with IP Sec & SSH.



3.0 Detail BOM & Scope of Work: 15 Locations.

3.1 RTU Hardware Supply & Services:

3.1.1 PASCHIM PURI


0.00	Paschim Puri Sub Station	1	
SI.No	A - RTU Hardware	Unit	QTY
	RTU Hardware Qty & Specifications		
	1. IO Modules - 464DI, 144 DO, 16 AI		
	2. Serial Ports Mod Bus, Battery Charger, FAP & IEC - 103 Protocols – 10		
	Numbers		
	3. Ethernet Ports for Numerical Relay communication on IEC - 61850 Protocol- 4 No's		
	4. Ethernet Ports for Main Link on IEC-104 Protocol to Control Center		
	(MCC/BCC) - 4 No's		
	5. Ethernet Ports for Modbus TCP IP - 1 No		
	5.220/48 Volt DC Hot Stand By Power Supply for RTU.		
	6. GPS Module for Time Synchronization.		
	7. Rack to Rack Cables, Rack to Rack Communication Card if any to be		= 1 :
1	considered	Lot	1
	8. Supply, laying and termination of 19 Core Flexible/Armored Control		
	cables(0.75/1Sqmm).		
	Surge Protectors (Inbuilt with cards or External devices) for Isolation of Cards		
	(Analog Input & Digital Input Modules) and communication Serial Ports.		
	Interposing Relays with Reverse Polarity Diode for each DO modules, Hot		
	Standby Power Supply Unit for All Racks Modules, Ethernet Card (CPU-Main		
	Processor) with HOT Standby for external communication with Control		
	Center, AC with Temperature Control System for Main Processor/RTU Panels.		
	Protocols Supported for CPU – IEC 870-5-101/103/104 Master and Slave,		
	Modbus TCP IP & Modbus Serial, IEC 61850-8-1.		
	Warranty - All Supplied SCADA material should cover warranty for the		
	duration of 60 months from the date of commissioning.		
В	RTU Services (Testing & Commissioning)		
1	Preparation of cable schedule from M.P to RTU Connections, Wiring	Lat	1
1	diagrams and Interconnection as built drawings.	Lot	1
	Supply, laying and termination of 19 Core Flexible Control		1 %
2	cables(0.75/1Sqmm) between Existing Marshaling Panel to RTU IO Modules	Lot	1
	with ferruling, tagging for SCADA Hardwired Signals		
3	ETC of New supplied RTU to Control Center over IEC-104 protocol.	Lot	1
4	Extraction of ICD/SCD files from IED and further integration with RTU over	N. I.	20
4	IEC-61850/IEC103 Protocols at site with Supplied Hardware.	No's	20

3.1.2 G-2 PAPPANKALAN

BOQ -	G2 PPK Sub Station	المالية المالية	
SI.No	A - RTU Hardware	Unit	QTY
1	RTU Hardware Qty & Specifications 1. IO Modules - 528 DI, 160 DO, 24 Aanalog Input Signals 2. Serial Ports Mod Bus, Battery Charger, FAP & IEC - 103 Protocols – 10 Numbers 3. Ethernet Ports for Numerical Relay communication on IEC - 61850 Protocol - 4 No's 4. Ethernet Ports for Main Link on IEC-104 Protocol to Control Center (MCC/BCC) - 4 No's 5. Ethernet Ports for Modbus TCP IP - 1 No 5.220/48 Volt DC Hot Stand By Power Supply for RTU. 6. GPS Module for Time Synchronization. 7. Rack to Rack Cables, Rack to Rack Communication Card if any to be considered 8. Supply, laying and termination of 19 Core Flexible/Armored Control cables (0.75/1Sqmm). Surge Protectors (Inbuilt with cards or External devices) for Isolation of Cards (Analog Input & Digital Input Modules) and communication Serial Ports. Interposing Relays with Reverse Polarity Diode for each DO modules, Hot Standby Power Supply Unit for All Racks Modules, Ethernet Card (CPU-Main Processor) with HOT Standby for external communication with Control Center, AC with Temperature Control System for Main Processor/RTU Panels. Protocols Supported for CPU – IEC 870-5-101/103/104 Master and Slave, Modbus TCP IP & Modbus Serial, IEC 61850-8-1. Warranty - All Supplied SCADA material should cover warranty for the duration of 60 months from the date of commissioning.	1	1
В	RTU Services (Testing & Commissioning)		
1	Preparation of cable schedule from M.P to RTU Connections, Wiring diagrams and Interconnection as built drawings.	Lot	1
2	Supply, laying and termination of 19 Core Flexible Control cables (0.75/1Sqmm) between Existing Marshaling Panel to RTU IO Modules with ferruling, tagging for SCADA Hardwired Signals	Lot	1
3	ETC of New supplied RTU to Control Center over IEC-104 protocol.	Lot	1
4	Extraction of ICD/SCD files from IED and further integration with RTU over IEC-61850/IEC103 Protocols at site with Supplied Hardware.	No's	20


3.1.3 MUKHARJEE PARK

SI.No	A - RTU Hardware	Unit	QT
1	RTU Hardware RTU Hardware Qty & Specifications 1. IO Modules - 512 DI, 160 DO, 24 Aanalog Input Signals 2. Serial Ports Mod Bus,Battery Charger,FAP & IEC - 103 Protocols – 10 Numbers 3. Ethernet Ports for Numerical Relay communication on IEC - 61850 Protocol - 4 No's 4. Ethernet Ports for Main Link on IEC-104 Protocol to Control Center (MCC/BCC) - 4 No's 5. Ethernet Ports for Modbus TCP IP - 1 No 5.220/48 Volt DC Hot Stand By Power Supply for RTU. 6. GPS Module for Time Synchronization. 7. Rack to Rack Cables,Rack to Rack Communication Card if any to be considered 8. Supply, laying and termination of 19 Core Flexible/Armored Control cables (0.75/1Sqmm). Surge Protectors (Inbuilt with cards or External devices) for Isolation of Cards (Analog Input & Digital Input Modules) and communication Serial Ports. Interposing Relays with Reverse Polarity Diode for each DO modules, Hot Standby Power Supply Unit for All Racks Modules, Ethernet Card (CPU-Main Processor) with HOT Standby for external communication with Control Center, AC with Temperature Control System for Main Processor/RTU Panels. Protocols Supported for CPU – IEC 870-5-101/103/104 Master and Slave, Modbus TCP IP & Modbus Serial, IEC 61850-8-1. Warranty - All Supplied SCADA material should cover warranty for the duration of 60 months from the date of commissioning.	Unit 1	1
В	RTU Services (Testing & Commissioning)		
1	Preparation of cable schedule from M.P to RTU Connections, Wiring diagrams and Interconnection as built drawings.	Lot	1
2	Supply, laying and termination of 19 Core Flexible Control cables (0.75/1Sqmm) between Existing Marshaling Panel to RTU IO Modules with ferruling, tagging for SCADA Hardwired Signals	Lot	1
	ETC of New supplied RTU to Control Center over IEC-104 protocol.	Lot	1
	Extraction of ICD/SCD files from IED and further integration with RTU over IEC-61850/IEC103 Protocols at site with Supplied Hardware.	No's	20



3.1.4 Sagarpur

BOQ -	Sagarpur Sub Station		
SI.No	A - RTU Hardware	Unit	QTY
1	RTU Hardware Qty & Specifications 1. IO Modules - 512 DI, 128 DO, 16 Aanalog Input Signals 2. Serial Ports Mod Bus, Battery Charger, FAP & IEC - 103 Protocols – 10 Numbers 3. Ethernet Ports for Numerical Relay communication on IEC - 61850 Protocol - 4 No's 4. Ethernet Ports for Main Link on IEC-104 Protocol to Control Center (MCC/BCC) - 4 No's 5. Ethernet Ports for Modbus TCP IP - 1 No 5.220/48 Volt DC Hot Stand By Power Supply for RTU. 6. GPS Module for Time Synchronization. 7.Rack to Rack Cables, Rack to Rack Communication Card if any to be considered 8. Supply, laying and termination of 19 Core Flexible/Armored Control cables (0.75/1Sqmm). Surge Protectors (Inbuilt with cards or External devices) for Isolation of Cards (Analog Input & Digital Input Modules) and communication Serial Ports. Interposing Relays with Reverse Polarity Diode for each DO modules, Hot Standby Power Supply Unit for All Racks Modules, Ethernet Card (CPU-Main Processor) with HOT Standby for external communication with Control Center, AC with Temperature Control System for Main Processor/RTU Panels.	1	1
	Protocols Supported for CPU – IEC 870-5-101/103/104 Master and Slave, Modbus TCP IP & Modbus Serial, IEC 61850-8-1. Warranty - All Supplied SCADA material should cover warranty for the duration of 60 months from the date of commissioning.		
В	RTU Services (Testing & Commissioning)		
1	Preparation of cable schedule from M.P to RTU Connections, Wiring diagrams and Interconnection as built drawings.	Lot	1
2	Supply, laying and termination of 19 Core Flexible Control cables (0.75/1Sqmm) between Existing Marshaling Panel to RTU IO Modules with ferruling, tagging for SCADA Hardwired Signals	Lot	1
3	ETC of New supplied RTU to Control Center over IEC-104 protocol.	Lot	1
4	Extraction of ICD/SCD files from IED and further integration with RTU over IEC-61850/IEC103 Protocols at site with Supplied Hardware.	No's	20




3.1.5 Udyog Nagar

BOQ -	Udyog Nagar Sub Station		
SI.No	A - RTU Hardware	Unit	QT
1	RTU Hardware Qty & Specifications 1. IO Modules - 304 DI, 96 DO, 8 Aanalog Input Signals 2. Serial Ports Mod Bus, Battery Charger, FAP & IEC - 103 Protocols – 10 Numbers 3. Ethernet Ports for Numerical Relay communication on IEC - 61850 Protocol - 4 No's 4. Ethernet Ports for Main Link on IEC-104 Protocol to Control Center (MCC/BCC) - 4 No's 5. Ethernet Ports for Modbus TCP IP - 1 No 5.220/48 Volt DC Hot Stand By Power Supply for RTU. 6. GPS Module for Time Synchronization. 7. Rack to Rack Cables, Rack to Rack Communication Card if any to be considered 8. Supply, laying and termination of 19 Core Flexible/Armored Control cables (0.75/1Sqmm). Surge Protectors (Inbuilt with cards or External devices) for Isolation of Cards (Analog Input & Digital Input Modules) and communication Serial Ports. Interposing Relays with Reverse Polarity Diode for each DO modules, Hot Standby Power Supply Unit for All Racks Modules, Ethernet Card (CPU-Main Processor) with HOT Standby for external communication with Control Center, AC with Temperature Control System for Main Processor/RTU Panels. Protocols Supported for CPU – IEC 870-5-101/103/104 Master and Slave, Modbus TCP IP & Modbus Serial, IEC 61850-8-1. Warranty - All Supplied SCADA material should cover warranty for the	1	1
	duration of 60 months from the date of commissioning.		
В	RTU Services (Testing & Commissioning)		
1	Preparation of cable schedule from M.P to RTU Connections, Wiring diagrams and Interconnection as built drawings.	Lot	1
2	Supply, laying and termination of 19 Core Flexible Control cables (0.75/1Sqmm) between Existing Marshaling Panel to RTU IO Modules with ferruling, tagging for SCADA Hardwired Signals	Lot	1
3	ETC of New supplied RTU to Control Center over IEC-104 protocol.	Lot	1
1	Extraction of ICD/SCD files from IED and further integration with RTU over IEC-61850/IEC103 Protocols at site with Supplied Hardware.	No's	15

3.1.6 Mayapuri

ROG -	Mayapuri Sub Station		1
SI.No	A - RTU Hardware	Unit	QTY
1	RTU Hardware Qty & Specifications 1. IO Modules - 416 DI, 96 DO, 16 Aanalog Input Signals 2. Serial Ports Mod Bus, Battery Charger, FAP & IEC - 103 Protocols – 10 Numbers 3. Ethernet Ports for Numerical Relay communication on IEC - 61850 Protocol - 4 No's 4. Ethernet Ports for Main Link on IEC-104 Protocol to Control Center (MCC/BCC) - 4 No's 5. Ethernet Ports for Modbus TCP IP - 1 No 5.220/48 Volt DC Hot Stand By Power Supply for RTU. 6. GPS Module for Time Synchronization. 7. Rack to Rack Cables, Rack to Rack Communication Card if any to be considered 8. Supply, laying and termination of 19 Core Flexible/Armored Control cables (0.75/1Sqmm). Surge Protectors (Inbuilt with cards or External devices) for Isolation of Cards (Analog Input & Digital Input Modules) and communication Serial Ports. Interposing Relays with Reverse Polarity Diode for each DO modules, Hot Standby Power Supply Unit for All Racks Modules, Ethernet Card (CPU-Main Processor) with HOT Standby for external communication with Control Center, AC with Temperature Control System for Main Processor/RTU Panels. Protocols Supported for CPU — IEC 870-5-101/103/104 Master and Slave, Modbus TCP IP & Modbus Serial, IEC 61850-8-1. Warranty - All Supplied SCADA material should cover warranty for the duration of 60 months from the date of commissioning.	1	1
В	RTU Services (Testing & Commissioning)		
1	Preparation of cable schedule from M.P to RTU Connections, Wiring diagrams and Interconnection as built drawings.	Lot	1
2	Supply, laying and termination of 19 Core Flexible Control cables (0.75/1Sqmm) between Existing Marshaling Panel to RTU IO Modules with ferruling, tagging for SCADA Hardwired Signals	Lot	1
3	ETC of New supplied RTU to Control Center over IEC-104 protocol.	Lot	1
4	Extraction of ICD/SCD files from IED and further integration with RTU over IEC-61850/IEC103 Protocols at site with Supplied Hardware.	No's	20



3.1.7 Nangloi Water Works

SI.No	Nagloi Water Works Sub Station A - RTU Hardware	11	OT
31.140		Unit	QTY
	RTU Hardware Qty & Specifications		
	1. IO Modules - 576 DI, 144 DO, 16 Aanalog Input Signals		
	2. Serial Ports Mod Bus, Battery Charger, FAP & IEC - 103 Protocols – 10		
	Numbers		
	3. Ethernet Ports for Numerical Relay communication on IEC - 61850 Protocol		
	- 4 No's		
	4. Ethernet Ports for Main Link on IEC-104 Protocol to Control Center		
	(MCC/BCC) - 4 No's		
	5. Ethernet Ports for Modbus TCP IP - 1 No	ŀ	
	5.220/48 Volt DC Hot Stand By Power Supply for RTU.6. GPS Module for Time Synchronization.		
1	7.Rack to Rack Cables, Rack to Rack Communication Card if any to be considered	1	
	8. Supply, laying and termination of 19 Core Flexible/Armored Control	1	1
	cables(0.75/1Sqmm).		
	Surge Protectors (Inbuilt with cards or External devices) for Isolation of Cards		
	(Analog Input & Digital Input Modules) and communication Serial Ports.		
	Interposing Relays with Reverse Polarity Diode for each DO modules, Hot		
	Standby Power Supply Unit for All Racks Modules, Ethernet Card (CPU-Main		
	Processor) with HOT Standby for external communication with Control		
	Center, AC with Temperature Control System for Main Processor/RTU Panels.		
	Protocols Supported for CPU – IEC 870-5-101/103/104 Master and Slave,		
	Modbus TCP IP & Modbus Serial, IEC 61850-8-1.		
	Warranty - All Supplied SCADA material should cover warranty for the		
	duration of 60 months from the date of commissioning.		
В	RTU Services (Testing & Commissioning)		
1	Preparation of cable schedule from M.P to RTU Connections, Wiring	Lot	1
==	diagrams and Interconnection as built drawings.	LOC	1
	Supply, laying and termination of 19 Core Flexible Control		
2	cables(0.75/1Sqmm) between Existing Marshaling Panel to RTU IO Modules	Lot	1
	with ferruling, tagging for SCADA Hardwired Signals		
3	ETC of New supplied RTU to Control Center over IEC-104 protocol.	Lot	1
1	Extraction of ICD/SCD files from IED and further integration with RTU over	NI-1-	20
	IEC-61850/IEC103 Protocols at site with Supplied Hardware.	No's	20

3.1.8 East of Kailash

BOQ -	EOK Sub Station		
SI.No	A - RTU Hardware	Unit	QTY
	RTU Hardware Qty & Specifications		
	1. IO Modules - 400 DI, 112 DO, 16 Aanalog Input Signals		
	2. Serial Ports Mod Bus, Battery Charger, FAP & IEC - 103 Protocols – 10		
	Numbers		
	3. Ethernet Ports for Numerical Relay communication on IEC - 61850 Protocol - 4 No's		
	4. Ethernet Ports for Main Link on IEC-104 Protocol to Control Center (MCC/BCC) - 4 No's		
	5. Ethernet Ports for Modbus TCP IP - 1 No		
	5.220/48 Volt DC Hot Stand By Power Supply for RTU.		
	6. GPS Module for Time Synchronization.		
	7. Rack to Rack Cables, Rack to Rack Communication Card if any to be		
1	considered	1	1
	8. Supply, laying and termination of 19 Core Flexible/Armored Control		
	cables(0.75/1Sqmm).		
	Surge Protectors (Inbuilt with cards or External devices) for Isolation of Cards		
	(Analog Input & Digital Input Modules) and communication Serial Ports.		
	Interposing Relays with Reverse Polarity Diode for each DO modules, Hot	100	
	Standby Power Supply Unit for All Racks Modules, Ethernet Card (CPU-Main		
	Processor) with HOT Standby for external communication with Control		
	Center, AC with Temperature Control System for Main Processor/RTU Panels.		
	Protocols Supported for CPU – IEC 870-5-101/103/104 Master and Slave,		
	Modbus TCP IP & Modbus Serial, IEC 61850-8-1.		
	Warranty - All Supplied SCADA material should cover warranty for the		
	duration of 60 months from the date of commissioning.		
В	RTU Services (Testing & Commissioning)		
	Preparation of cable schedule from M.P to RTU Connections, Wiring		
1	diagrams and Interconnection as built drawings.	Lot	1
	Supply, laying and termination of 19 Core Flexible Control		
2	cables(0.75/1Sqmm) between Existing Marshaling Panel to RTU IO Modules	Lot	1
	with ferruling, tagging for SCADA Hardwired Signals		
3	ETC of New supplied RTU to Control Center over IEC-104 protocol.	Lot	1
	Extraction of ICD/SCD files from IED and further integration with RTU over	Wolfer West	2000
4	IEC-61850/IEC103 Protocols at site with Supplied Hardware.	No's	20

3.1.9 Defence Colony

BOQ -	OQ - Defence Colony Sub Station						
SI.No	A - RTU Hardware	Unit	QT				
1	RTU Hardware Qty & Specifications 1. IO Modules - 368 DI, 96 DO, 16 Aanalog Input Signals 2. Serial Ports Mod Bus,Battery Charger,FAP & IEC - 103 Protocols – 10 Numbers 3. Ethernet Ports for Numerical Relay communication on IEC - 61850 Protocol - 4 No's 4. Ethernet Ports for Main Link on IEC-104 Protocol to Control Center (MCC/BCC) - 4 No's 5. Ethernet Ports for Modbus TCP IP - 1 No 5.220/48 Volt DC Hot Stand By Power Supply for RTU. 6. GPS Module for Time Synchronization. 7.Rack to Rack Cables,Rack to Rack Communication Card if any to be considered 8.Supply,laying and termination of 19 Core Flexible/Armored Control cables(0.75/1Sqmm). Surge Protectors (Inbuilt with cards or External devices) for Isolation of Cards (Analog Input & Digital Input Modules) and communication Serial Ports. Interposing Relays with Reverse Polarity Diode for each DO modules, Hot Standby Power Supply Unit for All Racks Modules,Ethernet Card (CPU-Main Processor) with HOT Standby for external communication with Control Center, AC with Temperature Control System for Main Processor/RTU Panels. Protocols Supported for CPU – IEC 870-5-101/103/104 Master and Slave, Modbus TCP IP & Modbus Serial, IEC 61850-8-1. Warranty - All Supplied SCADA material should cover warranty for the duration of 60 months from the date of commissioning.	1	1				
В	RTU Services (Testing & Commissioning)						
1	Preparation of cable schedule from M.P to RTU Connections, Wiring diagrams and Interconnection as built drawings.	Lot	1				
2	Supply, laying and termination of 19 Core Flexible Control cables (0.75/1Sqmm) between Existing Marshaling Panel to RTU IO Modules with ferruling, tagging for SCADA Hardwired Signals	Lot	1				
3	ETC of New supplied RTU to Control Center over IEC-104 protocol.	Lot	1				
4	Extraction of ICD/SCD files from IED and further integration with RTU over IEC-61850/IEC103 Protocols at site with Supplied Hardware.	No's	20				

3.1.10 Vasant Kunj D-Block

BOQ -	Vasant Kunj-D Sub Station		
SI.No	A - RTU Hardware	Unit	QT
	RTU Hardware Qty & Specifications		
	1. IO Modules - 528 DI, 144 DO, 16 Aanalog Input Signals		
	2. Serial Ports Mod Bus, Battery Charger, FAP & IEC - 103 Protocols – 10 Numbers		
	3. Ethernet Ports for Numerical Relay communication on IEC - 61850 Protocol - 4 No's		
	4. Ethernet Ports for Main Link on IEC-104 Protocol to Control Center (MCC/BCC) - 4 No's		
	5. Ethernet Ports for Modbus TCP IP - 1 No		
	5.220/48 Volt DC Hot Stand By Power Supply for RTU.		
	6. GPS Module for Time Synchronization.		
	7.Rack to Rack Cables,Rack to Rack Communication Card if any to be		
1	considered	1	1
	8. Supply, laying and termination of 19 Core Flexible/Armored Control cables (0.75/1Sqmm).		
	Surge Protectors (Inbuilt with cards or External devices) for Isolation of Cards		
	(Analog Input & Digital Input Modules) and communication Serial Ports.		
	Interposing Relays with Reverse Polarity Diode for each DO modules, Hot		
	Standby Power Supply Unit for All Racks Modules, Ethernet Card (CPU-Main		
	Processor) with HOT Standby for external communication with Control		
	Center, AC with Temperature Control System for Main Processor/RTU Panels.		
	Protocols Supported for CPU – IEC 870-5-101/103/104 Master and Slave,		
-	Modbus TCP IP & Modbus Serial, IEC 61850-8-1.		
	Warranty - All Supplied SCADA material should cover warranty for the		
	duration of 60 months from the date of commissioning.		
В	RTU Services (Testing & Commissioning)		
1	Preparation of cable schedule from M.P to RTU Connections, Wiring		
1	diagrams and Interconnection as built drawings.	Lot	1
	Supply, laying and termination of 19 Core Flexible Control		
2	cables(0.75/1Sqmm) between Existing Marshaling Panel to RTU IO Modules	Lot	1
	with ferruling, tagging for SCADA Hardwired Signals		
3	ETC of New supplied RTU to Control Center over IEC-104 protocol.	Lot	1
1	Extraction of ICD/SCD files from IED and further integration with RTU over	Nels	20
•	IEC-61850/IEC103 Protocols at site with Supplied Hardware.	No's	20

3.1.11 Kilokari


BOQ -	Kilokari Sub Station		
SI.No	A - RTU Hardware	Unit	QTY
1	RTU Hardware Qty & Specifications 1. IO Modules - 448 DI, 160 DO, 16 Aanalog Input Signals 2. Serial Ports Mod Bus, Battery Charger, FAP & IEC - 103 Protocols – 10 Numbers 3. Ethernet Ports for Numerical Relay communication on IEC - 61850 Protocol - 4 No's 4. Ethernet Ports for Main Link on IEC-104 Protocol to Control Center (MCC/BCC) - 4 No's 5. Ethernet Ports for Modbus TCP IP - 1 No 5.220/48 Volt DC Hot Stand By Power Supply for RTU. 6. GPS Module for Time Synchronization. 7. Rack to Rack Cables, Rack to Rack Communication Card if any to be considered 8. Supply, laying and termination of 19 Core Flexible/Armored Control cables (0.75/1Sqmm). Surge Protectors (Inbuilt with cards or External devices) for Isolation of Cards (Analog Input & Digital Input Modules) and communication Serial Ports. Interposing Relays with Reverse Polarity Diode for each DO modules, Hot Standby Power Supply Unit for All Racks Modules, Ethernet Card (CPU-Main Processor) with HOT Standby for external communication with Control Center, AC with Temperature Control System for Main Processor/RTU Panels. Protocols Supported for CPU – IEC 870-5-101/103/104 Master and Slave, Modbus TCP IP & Modbus Serial, IEC 61850-8-1. Warranty - All Supplied SCADA material should cover warranty for the duration of 60 months from the date of commissioning.	1	1
В	RTU Services (Testing & Commissioning)		
1	Preparation of cable schedule from M.P to RTU Connections, Wiring diagrams and Interconnection as built drawings.	Lot	1
2	Supply, laying and termination of 19 Core Flexible Control cables (0.75/1Sqmm) between Existing Marshaling Panel to RTU IO Modules with ferruling, tagging for SCADA Hardwired Signals	Lot	1
3	ETC of New supplied RTU to Control Center over IEC-104 protocol.	Lot	1
4	Extraction of ICD/SCD files from IED and further integration with RTU over IEC-61850/IEC103 Protocols at site with Supplied Hardware.	No's	20

3.1.12 Batra

	Batra Sub Station	T	
SI.No	A - RTU Hardware	Unit	QTY
1	RTU Hardware Qty & Specifications 1. IO Modules - 448 DI, 128 DO, 24 Aanalog Input Signals 2. Serial Ports Mod Bus,Battery Charger,FAP & IEC - 103 Protocols – 10 Numbers 3. Ethernet Ports for Numerical Relay communication on IEC - 61850 Protocol - 4 No's 4. Ethernet Ports for Main Link on IEC-104 Protocol to Control Center (MCC/BCC) - 4 No's 5. Ethernet Ports for Modbus TCP IP - 1 No 5.220/48 Volt DC Hot Stand By Power Supply for RTU. 6. GPS Module for Time Synchronization. 7.Rack to Rack Cables,Rack to Rack Communication Card if any to be considered 8.Supply,laying and termination of 19 Core Flexible/Armored Control cables(0.75/1Sqmm). Surge Protectors (Inbuilt with cards or External devices) for Isolation of Cards (Analog Input & Digital Input Modules) and communication Serial Ports. Interposing Relays with Reverse Polarity Diode for each DO modules, Hot Standby Power Supply Unit for All Racks Modules,Ethernet Card (CPU-Main Processor) with HOT Standby for external communication with Control Center, AC with Temperature Control System for Main Processor/RTU Panels. Protocols Supported for CPU – IEC 870-5-101/103/104 Master and Slave, Modbus TCP IP & Modbus Serial, IEC 61850-8-1. Warranty - All Supplied SCADA material should cover warranty for the duration of 60 months from the date of commissioning.	1	1
В	RTU Services (Testing & Commissioning)		
1	Preparation of cable schedule from M.P to RTU Connections, Wiring diagrams and Interconnection as built drawings.	Lot	1
2	Supply, laying and termination of 19 Core Flexible Control cables (0.75/1Sqmm) between Existing Marshaling Panel to RTU IO Modules with ferruling, tagging for SCADA Hardwired Signals	Lot	1
3	ETC of New supplied RTU to Control Center over IEC-104 protocol.	Lot	1
4	Extraction of ICD/SCD files from IED and further integration with RTU over IEC-61850/IEC103 Protocols at site with Supplied Hardware.	No's	25

3.1.13 Tughlakabad

BOQ -	Tughlakabad Sub Station		
SI.No	A - RTU Hardware	Unit	QTY
1	RTU Hardware Qty & Specifications 1. IO Modules - 496 DI, 128 DO, 24 Aanalog Input Signals 2. Serial Ports Mod Bus, Battery Charger, FAP & IEC - 103 Protocols – 10 Numbers 3. Ethernet Ports for Numerical Relay communication on IEC - 61850 Protocol - 4 No's 4. Ethernet Ports for Main Link on IEC-104 Protocol to Control Center (MCC/BCC) - 4 No's 5. Ethernet Ports for Modbus TCP IP - 1 No 5.220/48 Volt DC Hot Stand By Power Supply for RTU. 6. GPS Module for Time Synchronization. 7. Rack to Rack Cables, Rack to Rack Communication Card if any to be considered 8. Supply, laying and termination of 19 Core Flexible/Armored Control cables (0.75/1Sqmm). Surge Protectors (Inbuilt with cards or External devices) for Isolation of Cards (Analog Input & Digital Input Modules) and communication Serial Ports. Interposing Relays with Reverse Polarity Diode for each DO modules, Hot Standby Power Supply Unit for All Racks Modules, Ethernet Card (CPU-Main Processor) with HOT Standby for external communication with Control Center, AC with Temperature Control System for Main Processor/RTU Panels. Protocols Supported for CPU — IEC 870-5-101/103/104 Master and Slave, Modbus TCP IP & Modbus Serial, IEC 61850-8-1. Warranty - All Supplied SCADA material should cover warranty for the duration of 60 months from the date of commissioning.	1	1
В	RTU Services (Testing & Commissioning)	govern T	7
1	Preparation of cable schedule from M.P to RTU Connections, Wiring diagrams and Interconnection as built drawings.	Lot	1
2	Supply, laying and termination of 19 Core Flexible Control cables (0.75/1Sqmm) between Existing Marshaling Panel to RTU IO Modules with ferruling, tagging for SCADA Hardwired Signals	Lot	1
3	ETC of New supplied RTU to Control Center over IEC-104 protocol.	Lot	1
4	Extraction of ICD/SCD files from IED and further integration with RTU over IEC-61850/IEC103 Protocols at site with Supplied Hardware.	No's	25



3.1.14 Okhla Phase-1

BOQ -	Okhla-1 Sub Station		
SI.No	A - RTU Hardware	Unit	QTY
1	RTU Hardware Qty & Specifications 1. IO Modules - 672 DI, 160 DO, 24 Aanalog Input Signals 2. Serial Ports Mod Bus,Battery Charger,FAP & IEC - 103 Protocols – 10 Numbers 3. Ethernet Ports for Numerical Relay communication on IEC - 61850 Protocol - 4 No's 4. Ethernet Ports for Main Link on IEC-104 Protocol to Control Center (MCC/BCC) - 4 No's 5. Ethernet Ports for Modbus TCP IP - 1 No 5.220/48 Volt DC Hot Stand By Power Supply for RTU. 6. GPS Module for Time Synchronization. 7. Rack to Rack Cables,Rack to Rack Communication Card if any to be considered 8. Supply, laying and termination of 19 Core Flexible/Armored Control cables(0.75/1Sqmm). Surge Protectors (Inbuilt with cards or External devices) for Isolation of Cards (Analog Input & Digital Input Modules) and communication Serial Ports. Interposing Relays with Reverse Polarity Diode for each DO modules, Hot Standby Power Supply Unit for All Racks Modules,Ethernet Card (CPU-Main Processor) with HOT Standby for external communication with Control Center, AC with Temperature Control System for Main Processor/RTU Panels. Protocols Supported for CPU – IEC 870-5-101/103/104 Master and Slave, Modbus TCP IP & Modbus Serial, IEC 61850-8-1. Warranty - All Supplied SCADA material should cover warranty for the duration of 60 months from the date of commissioning.	1	1
В	RTU Services (Testing & Commissioning)	SHE	
1	Preparation of cable schedule from M.P to RTU Connections, Wiring diagrams and Interconnection as built drawings.	Lot	1
2	Supply, laying and termination of 19 Core Flexible Control cables (0.75/1Sqmm) between Existing Marshaling Panel to RTU IO Modules with ferruling, tagging for SCADA Hardwired Signals	Lot	1
3	ETC of New supplied RTU to Control Center over IEC-104 protocol.	Lot	1
1	Extraction of ICD/SCD files from IED and further integration with RTU over IEC-61850/IEC103 Protocols at site with Supplied Hardware.	No's	15

3.1.15 IIT

	IIT Sub Station		1
SI.No	A - RTU Hardware	Unit	QT
1	RTU Hardware Qty & Specifications 1. IO Modules - 288 DI, 144 DO, 16 Aanalog Input Signals 2. Serial Ports Mod Bus,Battery Charger,FAP & IEC - 103 Protocols – 10 Numbers 3. Ethernet Ports for Numerical Relay communication on IEC - 61850 Protocol - 4 No's 4. Ethernet Ports for Main Link on IEC-104 Protocol to Control Center (MCC/BCC) - 4 No's 5. Ethernet Ports for Modbus TCP IP - 1 No 5.220/48 Volt DC Hot Stand By Power Supply for RTU. 6. GPS Module for Time Synchronization. 7. Rack to Rack Cables,Rack to Rack Communication Card if any to be considered 8. Supply,laying and termination of 19 Core Flexible/Armored Control cables(0.75/1Sqmm). Surge Protectors (Inbuilt with cards or External devices) for Isolation of Cards (Analog Input & Digital Input Modules) and communication Serial Ports. Interposing Relays with Reverse Polarity Diode for each DO modules, Hot Standby Power Supply Unit for All Racks Modules,Ethernet Card (CPU-Main Processor) with HOT Standby for external communication with Control Center, AC with Temperature Control System for Main Processor/RTU Panels. Protocols Supported for CPU – IEC 870-5-101/103/104 Master and Slave, Modbus TCP IP & Modbus Serial, IEC 61850-8-1. Warranty - All Supplied SCADA material should cover warranty for the duration of 60 months from the date of commissioning. Note - 10% Spares to be Consider for all	1	1
В	RTU Services (Testing & Commissioning)	559	
1	Preparation of cable schedule from M.P to RTU Connections, Wiring diagrams and Interconnection as built drawings.	Lot	1
2	Supply, laying and termination of 19 Core Flexible Control cables (0.75/15qmm) between Existing Marshaling Panel to RTU IO Modules with ferruling, tagging for SCADA Hardwired Signals	Lot	1
3	ETC of New supplied RTU to Control Center over IEC-104 protocol.	Lot	1
4	Extraction of ICD/SCD files from IED and further integration with RTU over IEC-61850/IEC103 Protocols at site with Supplied Hardware.	No's	15

3.2 Supply of IEC-61850 Compaitable Switches for IED Integration Works(Refer Annexure-1 for Gridwise breakup)

S.NO.	SWITCHES FOR IEC-61850 RELAY INT	TOTAL
	SWITCH 24 PORT WITH PANEL AUX 48VDC	
	SUPPLY OF 61850 COMPAITABLE INDUSTRIAL STANDARD ETHERNET SWITCH	
	SPECIFICATIONS: 24/28 PORTS - COPPER/ETHERNET PORTS-RJ45 FOR	
	RELAY/RTU COMMUNICATIONS & 4 PORTS FOR FO COMMUNICATION.	
	PS1:48 VOLTS DC & PS2:220 VOLTS DC	
	SWITCH SHOULD BE SUPPLIED ALONG WITH WALL MOUNTED CABINET, MCB	
	FOR DC,T.B WITH INTERNAL WIRINGS.	
1	MAKE - RUGGEDCOM, HIRSCHMANN	18
	SWITCH 24 PORT WITH PANEL AUX 220VDC	
	SUPPLY OF 61850 COMPAITABLE INDUSTRIAL STANDARD ETHERNET SWITCH	
	SPECIFICATIONS: 24/28 PORTS - COPPER/ETHERNET-RJ45 PORTS FOR	
	RELAY/RTU COMMUNICATIONS & 4 PORTS FOR FO COMMUNICATION.	
-	PS1:48 VOLTS DC & PS2:220 VOLTS DC	
	SWITCH SHOULD BE SUPPLIED ALONG WITH WALL MOUNTED CABINET, MCB	
	FOR DC,T.B WITH INTERNAL WIRINGS.	
2	MAKE - RUGGEDCOM, HIRSCHMANN	9
	8 PORT MOUNTABLE SWITCH AUX 48VDC	
	SUPPLY OF 61850 COMPAITABLE INDUSTRIAL STANDARD ETHERNET SWITCH	
	SPECIFICATIONS: 8 PORTS - COPPER/ETHERNET PORTS FOR RELAY/RTU	
	COMMUNICATIONS.	A PARK
	PS1:48 VOLTS DC & PS2:220 VOLTS DC	
3	MAKE - RUGGEDCOM, HIRSCHMANN	15

3.3 Adaptation Material & Services

3.3.1 Material(Refer Annexure-2 for Gridwise breakup)

S. NO.	ITEM	UNIT	QTY
1	RS485 FLEXIBLE - RS485,Twisted pair, 22gauge Belden 8761 or equivalent.Make – Belden	М	1850
2	RS485 ARMRD - Armored RS485, Twisted pair, 22gauge Belden 8761 or equivalent. Make - Belden.		2450
3	CAT6 ARMRD - Armored CAT-6 Cable		19110
4	GLAND3/4"- Single compression Metal Glands 1 inch Make : COMEX	NOS	744

5	GLAND 1/2 FOR CAT-6	NOS	600
6	TWO CORE ARMRD - 2 core, 2.5 mm2, multi strained copper cable, ARM FRLS 1.1KV HRPVC ,Application:Auxilary Supply	М	2310
7	MCB - 6AMPS RATINGS	NOS	23
8	MCB - 4AMPS RATINGS	NOS	23

3.3.2 Services (Refer annexure-3 for Gridwise breakup)

ADAPT	ATION SERVICES		
s. NO.	SCOPE OF SERVICES	UNIT	QTY
	LAYING AND TERMINATION OF RS485		
1	Scope: 1) Laying and termination of RS485 cable thru metal conduit/GI pipe cable		
1	with proper tagging, and dressing upto RTU panel for MFMs & IEC-103 Relays.	M	1850
	2)Supply of suitable ferrule,tags,lugs, comes under the scope of vendor		
	LAYING AND TERMINATION OF ARMORED RS485 WITH LUGS/RJ45 JACKS		
	Scope:		
2	1)Laying and termination of Armored RS485 cable with proper	M	2450
	tagging, Glanding and dressing upto RTU panel for MFMs & IEC-103 Relays.		
	2)Supply of ferrule, tags comes under the scope of vendor		
	LAYING AND TERMINATION OF CAT-6		
	Scope:		
	1)Laying and termination of Armored CAT-6 cable with proper		
3	tagging, Glanding, RJ45 Crimping and dressing upto RTU/swich panel for Relays.	М	23200
	2) Supply of suitable glands, ferrule, tags, RJ45 Jacks with cover comes under		
	the scope of vendor		
4	Removal of old Cables with Glands & Interpanel Wiring(19 Core Cable) with termination Works	М	15000
	LAYING AND TERMINATION OF 2 CORE		
5	Scope - Cable laying and tagging (2 core, 2.5 mm2) with Petty Materials	М	2310
	Such as connectors, Lugs, Jacks, White Sleeves, Ferrules, Glands, etc		
5	SWITCH PANEL MOUNTING ON WALL	NOS	30
7	MICELLANOUS WORK	LOT	15

8	RE FERRULING AND TERMINATION OF SCADA CABLES IN RTU & CRP PANELS.	LOT	15
9	19 CORE FLEXIBLE COLOR CABLE REMOVAL & TERMINATIONS IN RTU PANEL	Nos	922
10	PATCH CABLES SUPPLY WITH RJ45 JACKS FOR MODBUS/IEC-103 - 4 TO 5 MTRS		150
11	Supply and installation of Cable Trays Note – 1 Lot Equivalent to 15 Mtrs Cable Tray Supply & Services		15
12	TRANSPORTATION	NOS	45
13	CABLE GLANDING Scope - Cable glanding and termination with Lugs and Ferrules in RTCC,C&R,charger panel,charger,DCDB,ACDB & RTU Marshalling panel. Note - Purchase of necessary Lugs & White Sleeve Ferrules Comes Under Vendor Scope for all cable terminations.	NOS	450
14	PANEL RESEALING	LOT	15

4.0 SERVICE CONDITIONS

S.No	Particulars	Data
1	Design Ambient temperature	0°C to 50 °C
2	Seismic Condition	Zone IV as per IS 1893
3	Wind Pressure	195 kg/M ² upto elevation of 30 M as per IS 875
4	Maximum Relative Humidity	100%
5	Maximum Altitude above Sea level	1000M
6	Rainfall	750mm (concentrated in 4 months)
7	Pollution level	Heavy/Dry
8	Average of no thunderstorm days	40 er annum

5.0 Key Points -

- 1 All SCADA equipments Should be powered through auxiliary supply of 48 V DC.Also,220V/48VDC converter with S/By to be supplied for all locations.
- 2 20% Spare for RTU,DCU Provision for 20 % (Basic IO Count +20% Spare) of the total DI / DO signals (hard/soft) as a spare should be made available for future requirement.

- 2 **20% Spare for RTU,DCU** Provision for 20 % (Basic IO Count +20% Spare) of the total DI / DO signals (hard/soft) as a spare should be made available for future requirement.
- 3 Spare Ports 20% Spare ports (Minimum 3 to 4 No's Serial ports are essential) for IEC 103/Mod Bus Protocol Connections
- Suitable Heavy Duty Relay /Contactor's with free Wheeling Diode to be placed in between RTU- DO card & Trip/Close Coil circuits of respective breakers for all breaker /Isolator open & Close circuits..It should be placed either at RTU (or) Breaker panel end.Its Potential free contact will be connected in the Closing/Tripping Coil Circuits.
- Warranty (5 Years) for SCADA products All Supplied SCADA material should cover warranty for the duration of 5 years & Warranty period will start after successful commissioning of the SCADA equipments at site. If any SCADA materials found faulty during warranty period should be replaced within two weeks.
- 6 FAT & Training expenses for BSES SCADA team— Air & Local Travels, boarding and Lodging to be arranged by vendor during FAT inspections. Complete expenditure (Air & Local Travel, boarding and Lodging) comes under vendor scope refer scope of work section for details.
- 7 System Architecture: System Architecture should be submitted at the time of tendering process.
- 8 All the above features are indicative only and detailed engineering and deviation will be analyzed just before actual procurement and with discussion through a supplier/vendor.
- 9 Drawings/GTP shall be submitted to BRPL-3 Sets hardcopy for approval in the event of award of work.
- 10 As Built Drawings 6 Sets Hard copy and 2 Set in Pen drive shall be submitted at the time of Handover of project for Final billing

6.0 PACKING AND SHIPMENT

Shall be packed such that protected against corrosion, dampness, heavy rains, breakage and vibration in GPS Enabled Vehicle and shipment status through GPS Device shall be sent to BRPL Project incharge Via SMS/Email.

7.0 QUALITY ASSURANCE

Factory Acceptance Test

BRPL executives shall be visiting the vendors factory for inspection of Supply material. Travel Ticket (return flight), local travel, boarding and lodging shall be in vendor's scope. **Refer scope of work section for details**.

Field Quality Plan

Vendor shall submit a field quality paln for approval of buyer before taking up the execution work at site.

8.0 TRAINING

Training at Factory:

Air & Local Travels, boarding and Lodging to be arranged by vendor during FAT inspections. Complete expenditure (Air & Local Travel, boarding and Lodging) comes under vendor scope. Refer scope of work section for details.

Training at Site:

Vendor shall provide One trainer at site for training after commissioning of SCADA RTU at each site.

9.0 DEVIATIONS

Deviation from this specification, if any, shall be clearly brought out in the offer. Unless the owner explicitly accepts such deviations, it shall be considered that the offer fully complies with the specification.

ANNEXURE-01					
S.NO	GRID NAME	CARD	QUANTITY		
		SWITCH 24 PORT WITH PANEL AUX 48VDC	3		
1	PaschimPuri	8 PORT MOUNTABLE SWITCH AUX 48VDC	1		
		SWITCH 24 PORT WITH PANEL AUX 220VDC	1		
2	G2 PPK	8 PORT MOUNTABLE SWITCH AUX 48VDC	1		
	MUKHERJEE	SWITCH 24 PORT WITH PANEL AUX 48VDC	4		
3	PARK	8 PORT MOUNTABLE SWITCH AUX 48VDC	1		
		SWITCH 24 PORT WITH PANEL AUX 220VDC	2		
4	SAGARPUR	8 PORT MOUNTABLE SWITCH AUX 48VDC	1		
		SWITCH 24 PORT WITH PANEL AUX 48VDC	1		
5	UDYOG NAGAR	8 PORT MOUNTABLE SWITCH AUX 48VDC	1		
		SWITCH 24 PORT WITH PANEL AUX 48VDC	1		
6	MAYAPURI	8 PORT MOUNTABLE SWITCH AUX 48VDC	1		
		SWITCH 24 PORT WITH PANEL AUX 220VDC	2		
7	Nagloi WW	8 PORT MOUNTABLE SWITCH AUX 48VDC	1		
		SWITCH 24 PORT WITH PANEL AUX 48VDC	2		
8	EOK	8 PORT MOUNTABLE SWITCH AUX 48VDC	1		
		SWITCH 24 PORT WITH PANEL AUX 50VDC	1		
9	Defence Colony	8 PORT MOUNTABLE SWITCH AUX 48VDC	1		
		SWITCH 24 PORT WITH PANEL AUX 220VDC	1		
10	Vasant Kunj-D Blk	8 PORT MOUNTABLE SWITCH AUX 48VDC	1		
	N N	SWITCH 24 PORT WITH PANEL AUX 50VDC	1		
11	Kilokari	8 PORT MOUNTABLE SWITCH AUX 48VDC	1		
		SWITCH 24 PORT WITH PANEL AUX 220VDC	3		
12	Batra	8 PORT MOUNTABLE SWITCH AUX 48VDC	1		
		SWITCH 24 PORT WITH PANEL AUX 48VDC	1		
13	Tughlakabad	8 PORT MOUNTABLE SWITCH AUX 48VDC	1		
		SWITCH 24 PORT WITH PANEL AUX 50VDC	3		
14	Okhla-1	8 PORT MOUNTABLE SWITCH AUX 48VDC	1		
		SWITCH 24 PORT WITH PANEL AUX 50VDC	1		
15	IIT	8 PORT MOUNTABLE SWITCH AUX 48VDC	1		
		TOTAL	42		

	NWW EOK COLONY KILOKARI VKI D BLK BATRA TUG OKHLA-1 IIT	200 200 100 100 100 100 50 50 1850	200 200 200 150 150 150 150 100 100 2450	4000 2000 1500 1500 1500 1500 300 300 300 19110	80 70 46 46 48 36 32 16 10 744	40 40 40 40 40 40 40 40 600	200 200 150 150 150 150 150 150 150 2310	2 2 1 1 1 1 1 1 1 1 23	2 2 1 1 1 1 1 1 23	
	EOK								2	
MANANIBI		50 20	50 20	300 400	20 80	40 40	50 20	1 2	1 1	
DOYOU	NAGAR	50	50	300	30	40	50	1	1	
	SAGARPUR	200	300	2100	70	40	200	2	2	-
	MUKHERJEE	300	300	300 300 4000 2000 1500 1500 30 20 80 70 46 46 40 40 40 40 40 40 50 50 200 200 150 150 1 1 2 2 1 1 1 1 2 2 1 1						
	G2PPK	20	100	310	20	40	09	1	1	
	PASCHIM	200	M 300 100 350 M 1000 310 1000 NOS 100 20 120 NOS 40 40 40 M 200 60 300 NOS 3 1 4							
	TINO	Σ	Σ	Σ	NOS	NOS	M	NOS	NOS	
	ПЕМ	RS485 FLEXIBLE	RS485 ARMRD	CAT6 ARMRD	GLAND3/4"	GLAND1/2"	TWO CORE ARMIRD	MCB-6A	MCB-4A	
	S. NO.	1	2	8	4	15	9	7	60	

	S. NO. WO ITEM	LAYING AND TERMINATION OF RS485 Scope: 114/ning and termination of RS485 cable thru metal conduit/Gi pipe cable with proper tagging and detesting upto RTU panel for MRMs & IEC-103 Relays. 2(Supply of suitable ferruit, lags, lugs, comes under the scope of vendor.	LAYING AND TERMINATION OF Amored RS48S WITH LUGS/RIAS JACIS & GLANDS Scope: 1 Julying and dermination of Amored RS48S cable with proper tagging Glanding and descring upto RTU panel for MRFAs & [C. 210 Relay 2 [Supply of suitable glands, ferrule, hap comes under the scope of vendor	LAYING AND TERMINATION OF CAT-6 Scope: 3. Likeying and termination of Armored CAT-6 cable with proper tagging Glanding, RUS Crimpling and dressing upto RTU/swich panel for Relays. 2)Supply of suitable glands, ferrule, tags, 845 Jacks with cover comes under the scope of vendor.	OLD CABLE REMOVAL WITH GLANDS/INTERPANEL WIRING WITH TERMINATION IF 4 ANY	LAVING AND TERMINATION OF 2 CORE Scope - Cable laying and taging [2 core, 2.5 mm2) with Petry Materials Such as connectors, Lugs, Jacks, Winhite Silveres, Ferrules, Glands, etc 5	6 SWITCH PANEL MOUNTING ON WALL	7 MICELLANOUS WORK	8 RE FERRULING AND TERMINATION OF SCADA CABLES IN RTU & CRP PANELS.	П	10 PATCH CABLES SUPPLY WITH RU45 JACKS FOR MODBUS/IEC-103 - 4 TO 5 MTRS	Supply installation of Cable Tray Lot equivalent to 15 Meters Cable Tray Supply & Installation	11 TRANSPORTATION	CABLE GLANDING Scope - Cable glanding and termination with Lugs and Ferrules in RTCC,CBR,charger panel,charger,DCDB,ACDB, & RTU Marshalling panel. Note - Purchase of necessary Lugs. & White Sleeve Ferrules Comes Under Vendor Scope for all cable reminations.	
	TINO	£ X	ANDS ing and	ing, RU45	AI NO		NOS	101	TOJ	Nos	SS NOS	Tol	SON		
	PASCHIM IT PURI	500	86	238	0001		L	1 1	1 1	80	30		30	8	L
	M G2 PPK	05	81	8	1000		L	1	1	40	10	-	8	8	
	MUKHERJEE	300	200	004	1000		4	1	1	26	10	-	m	9	
	EE SAGARPUR	200	300	238	0001	500	2	1	1	84	10	-	m	9	
ANNEXURE-3 ADAPTATION SERVICES	UDYDG	95	20	8	1000	8	-	-	-	46	10	-	3	Q.	1
IE-3 SERVICES	MAYAPURI	95	90	88	900+	8	-	-		89	01	-	-	9	8
	NWW II	200	200	0009	1000	8	2		-	96	ot ot	-	en	, ç	2
	EOK	100	200	0000	000	300	2	-	-	689	Ç	-	0"	, ,	8
	DEFENCE	300	150	83	1	ž	2		-	99	ç				30
	KILOKARI	100	150	5		95	2			488	ot.			5	200
	VKIDBIK	100	150	9	200	150	7	4 .		* 88	9			5	30
	RATRA	100	150	Š	2001	25	730	7	1	48	ç		4 8		30
	a E	8 01	950		0001	1000	130	,		35	,	0			30
	OVERALA	001	920	,	900	9	22	7		1 28	3	9	4 0		30
	1	8			200	1000	150	7		2.0	:	91	7		30
		1850	2850		23200	15000	2310	30	15	15	777	150	5	6	450